

Advancing a National Disaster Risk Financing Strategy – Options for Consideration

October 2011

Disaster Risk Financing and Insurance Program, GFDRR and FCMNB East Asia and Pacific Disaster Risk Management Team Indonesia Country Management Unit East Asia Finance and Private Sector Unit Global Facility for Disaster Reduction and Recovery





Indonesia

Advancing a National Disaster Risk Financing Strategy – Options for Consideration

October 2011

Disaster Risk Financing and Insurance Program, GFDRR and FCMNB East Asia and Pacific Disaster Risk Management Team Indonesia Country Management Unit East Asia Finance and Private Sector Unit Global Facility for Disaster Reduction and Recovery





© 2012 The International Bank for Reconstruction and Development/The World Bank

1818 H Street NW Washington DC 20433 Telephone: 202-473-1000

Internet: www.worldbank.org

All rights reserved

This publication is a product of the staff of the International Bank for Reconstruction and Development/The World Bank. The findings, interpretations, and conclusions expressed in this volume do not necessarily reflect the views of the Executive Directors of The World Bank or the governments they represent.

The World Bank does not guarantee the accuracy of the data included in this work. The boundaries, colors, denominations, and other information shown on any map in this work do not imply any judgment on the part of The World Bank concerning the legal status of any territory or the endorsement or acceptance of such boundaries.

Rights and Permissions

The material in this publication is copyrighted. Copying and/or transmitting portions or all of this work without permission may be a violation of applicable law. The International Bank for Reconstruction and Development/The World Bank encourages dissemination of its work and will normally grant permission to reproduce portions of the work promptly.

For permission to photocopy or reprint any part of this work, please send a request with complete information to the Copyright Clearance Center Inc., 222 Rosewood Drive, Danvers, MA 01923, USA; telephone: 978-750-8400; fax: 978-750-4470; Internet: www.copyright.com.

All other queries on rights and licenses, including subsidiary rights, should be addressed to the Office of the Publisher, The World Bank, 1818 H Street NW, Washington, DC 20433.

Cover design: Miki Fernandez

Table of Contents

	ons and Acronyms	iv v
Executive S	Summary	1
Chapter 1.	Introduction	5
Chapter 2.	Fiscal Management of Natural Disasters	9
Chapter 3.	Fiscal Disaster Risk Assessment	17
Chapter 4.	Review of Private Catastrophe Risk Insurance Market in Indonesia	25
Chapter 5.	Options for National Disaster Risk Financing Strategy in Indonesia	29
Annexes		
Annex 1.	Exposure to Natural Hazards in Indonesia	46
Annex 2.	Post-Disaster Risk Financing – Indonesia Case Studies	48
Annex 3.	Property Catastrophe Insurance in Indonesia	53
Annex 4.	Insurance of Public Assets in Indonesia	55
Annex 5.	Disaster Risk Financing and Insurance Framework	57
Annex 6.	World Bank Development Policy Loan with Catastrophe Draw Down Option	62
Annex 7.	Parametric insurance – Basic concepts	64
Annex 8.	Mexican Natural Disaster Fund FONDEN	72
Annex 9.	Catastrophe Bonds in Mexico	76
Annex 10.	Caribbean Catastrophe Risk Insurance Facility	78
Annex 11.	Turkish Catastrophe Insurance Pool	80
Annex 12.	Disaster Risk Management Roles in Indonesia	81
Annex 13.	BNPB Database on Natural Disasters	84
Annex 14.	Post-Disaster Operational Phases	86
Annex 15.	Disaster Risk Management Framework in Indonesia	87
Annex 16	Borrowing capacity of Indonesia	89



he report was produced by a team led by Olivier Mahul (FCMNB and GFDRR, World Bank) and Iwan Gunawan (EASIS, Word Bank), and comprising Djauhari Sitorus (EASFP, World Bank), Suntan Hidayat (Insurance Specialist, Consultant), Ahmad Zaki Fahmi (Public Finance Specialist, Consultant), Bambang Soetono (EASID, World Bank), Hari Purnomo (EASPR, World Bank), Charles Scawthorn (Catastrophe Risk Modeling Specialist, Consultant), Marc Forni (Financial Specialist, Consultant), and Daniel Clarke (Actuary, Consultant).

The report greatly benefited from the data and information provided by the Ministry of Finance – Fiscal Policy Office (BKF), Bureau of Insurance, Capital Market Financial Institution Supervisory Agency (Bapepam LK), Director General (DG) Budget, DG State Assets – BNPB and BAPPENAS.

The report is the result of an extensive stakeholder consultation, including high-level meetings with Ministers and Vice Ministers, DG, and Parliament Members. It also builds on consultations with local governments in Padang, Aceh and Yogyakarta.

The team is grateful to the peer reviewers Francis Ghesquiere (SASDU, World Bank), Xiaolan Wang (ECSS6, World Bank) and Issam Abousleiman (TRE, World Bank). The team also thanks Chris Hoban (EACIF) for his comments.

The report has been prepared under the overall guidance of Stefan Koeberle (Country Director, World Bank), Franz Drees-Gross (EASIS, World Bank), Loic Chiquier (FCM, World Bank), Shubham Chaudhuri (EASPR, World Bank), Subrahmanya Pulle Srinivas (EASFP, World Bank) and Abhas Jha (EASIN, World Bank).

The team gratefully acknowledges funding support from the Global Facility for Disaster Reduction and Recovery (GFDRR).

Abbreviations and Acronyms

AAUI	Indonesia General Insurance Association		
AEL	Annual Expected Loss		
AIDRF	Australia-Indonesia Disaster Risk Facility		
BAKORNAS	National Coordinating Board for Disaster Management		
Bapepam LK	Bureau of Insurance, Capital Market Financial Institution Supervisory Agency		
BAPPENAS	National Development Planning Agency		
BBB	Build Back Better		
BKF	Ministry of Finance – Fiscal Policy Office		
BLU	A non-profit public service entity (Badan Layanan Umum)		
BNPB	National Agency for Disaster Management		
BPBD	Regional Agency for Disaster Management		
CARICOM	Caribbean Common Market and Community		
Cat DDO	Catastrophe Draw Down Option		
CCRIF	Caribbean Catastrophe Risk Insurance Facility		
CENAPRED	Mexican National Center for Disaster Prevention		
DANA	Damage and Needs Assessment		
DG	Director General		
DPL	Development Policy Loan		
ECLAC	Economic Commission for Latin America and the Caribbean		
ENSO	El Niño-Southern Oscillation		
FONDEN	Mexican Fund for Natural Disasters		
GDP	Gross Domestic Product		
GFDRR	Global Facility for Disaster Risk Reduction and Recovery		
Gol	Government of Indonesia		
GR	Government Regulation		
IMDFF-DR	Indonesia Multi Donor Funding Facility for Disaster Recovery		
MoF	Ministry of Finance		
NAP-DRR	National Action Plan for Disaster Risk Reduction		
NDRF	Natural Disaster Reserve Fund		
PBB	Land and Property Tax		
PDNA	Post Disaster Needs Assessment		
PML	Probable Maximum Loss		
SINAPROC	Mexico National Civil Protection System		
SPV	Special Purpose Vehicle		
TCIP	Turkish Catastrophe Insurance Pool		
TSI	Total Sum Insured		



Executive Summary

This study presents options for a national disaster risk financing strategy in Indonesia, drawing heavily on international experience. The study discusses a series of complementary options for a national disaster risk financing strategy, based on a preliminary fiscal risk analysis and a review of the current budget management of natural disasters in Indonesia. It benefits from the international experience of the World Bank, which has assisted several countries in the design and implementation of sovereign catastrophe risk financing strategies (for instance, in Mexico, Colombia, Vietnam, Philippines, and the Caribbean island states) and property catastrophe risk insurance programs (for instance, in Turkey, Romania and Eastern Europe). This experience is tailored to the institutional, social and economic characteristics of Indonesia.

The Government of Indonesia (GoI) requested the World Bank's technical assistance to improve its financial response capacity in the aftermath of natural disasters. The World Bank has assisted the Ministry of Finance in developing a national disaster risk financing strategy for the financial protection of the state against natural disasters. It has also assisted the National Agency for Disaster Management (BNPB) in improving timely post-disaster assistance funding mechanism. The World Bank has worked closely with Ministry of Finance (Fiscal Policy Office (BKF), Bureau of Insurance, Capital Market Financial Institution Supervisory Agency (Bapepam LK), DG Budget, DG State Assets), National Agency for Disaster Management (BNPB) and BAPPENAS.

The BNPB also requested the World Bank's technical assistance to explore options to improve its current post-disaster assistance funding mechanism. The World Bank has assisted BNPB in building its capacity to conduct Post Disaster Needs Assessment (PDNA) as one of the basis for funding

allocation and to improve the timely disbursement of its post-disaster financial assistance.

This technical assistance is part of the broader partnership with the GoI on disaster risk management and climate change adaptation. The adoption of Law 24/07 on Natural Disaster Management emphasizes the importance of disaster risk management. The National Action Plan for Disaster Risk Reduction 2010-2012 includes the design and implementation of a national disaster risk financing strategy within a three year time frame.

The potential cost of a major disaster in Indonesia could exceed 3 percent of GDP. While the annual economic impact of natural disasters is estimated at 0.3 percent of Gross Domestic Product (GDP) over the last decade, simulations show that a major earthquake (occurring once every 250 years) could cause losses in excess of US\$30 billion, that is, 3 percent of GDP of Indonesia. Damage and loss assessment reports from recent major disasters show a consistent ranking of reconstruction needs with housing accounting for the largest expenditures followed by public infrastructure (primarily roads, schools and health facilities).

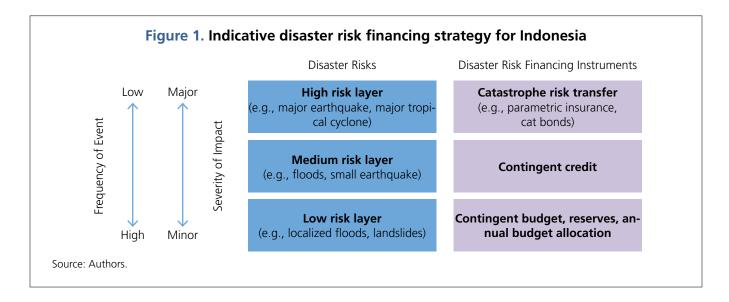
The Rehabilitation and Reconstruction Fund is the main budget instrument for the Gol to finance public post-disaster expenditures, but it is under-capitalized. Post-disaster reconstruction is largely funded through the reserve of the State's General Treasury (Bendahara Umum Negara), which requires parliamentary approval. An annual allocation of about IDR 4 trillion (US\$450 million) was made through this process in 2010 and 2011. While this represents a 30 percent increase from 2009, it may still be insufficient to deal with a major catastrophe or a series of moderate to severe disasters in a given fiscal year. More importantly, a budget re-appropriation is required after almost every disaster. The study estimates that the immediate liquidity

required for public post-disaster recovery spending could exceed US\$2billion in major disaster years.

This study presents an optimal combination of risk-retention and risk transfer instruments that could help the GoI increase its immediate financial response capacity against natural disasters and better protect its fiscal balance. Building on the three-tier risk layering approach promoted by the World Bank and the preliminary fiscal risk assessment analysis, the following financial

strategy could be considered by the GoI (see Figure 1 below):

- Increasing the annual budget allocation up to US\$500 million for post-disaster rehabilitation and reconstruction;
- Securing a contingent credit line of US\$500 million;
- Purchasing (parametric) catastrophe risk coverage (e.g., insurance and/or cat bonds) of US\$800 million.

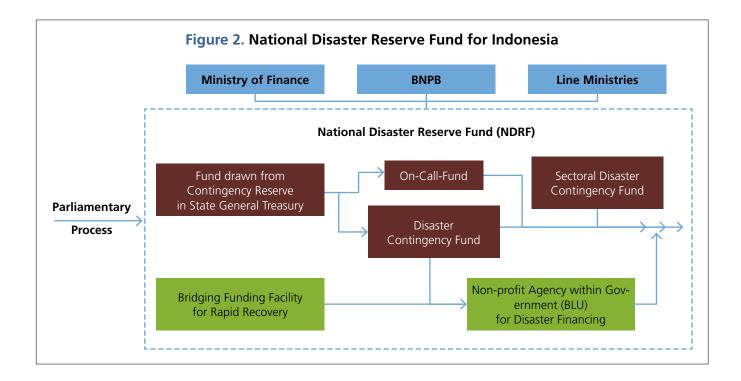


This strategy would provide the GoI with access to immediate liquidity in the aftermath of a disaster at a competitive cost. The strategy would allow the GoI to access up to US\$1.8 billion liquidity in the aftermath of a disaster in order to finance immediate post-disaster expenditures, such as grants for livelihood and low income housing reconstruction. Preliminary disaster fiscal risk assessment analysis shows that this would protect the GoI against disasters occurring every 100 years. The combination of reserves, contingent credit and parametric insurance offers a cost-effective strategy. Reserves and/ or annual budget allocation are efficient to finance recurrent low severity events (low risk layer with a return period of 4 years or less). Contingent credit is more cost-effective than risk transfer solutions for

medium risk layer (with a return period between 4 and 20 years). Catastrophe risk transfer solutions have proven to be cost-efficient against major disasters (high risk layer with a return period of more than 20 years). Should the GoI want to set up a multi-year reserve fund, contracting contingent credit could allow the multi-reserve fund to retain additional risk and purchase less reinsurance, thereby more than doubling the reserves at the end of ten years.

A National Disaster Reserve Fund (NDRF) with a fast-disbursement mechanism could be established as a vehicle for the rapid financing of public post-disaster reconstruction operations. Recent experience shows that it can take several months to draw down funds from the Rehabilitation and Reconstruction Fund under the State's General Treasury. This generates delays in post-disaster recovery operations, including the livelihood and housing compensation programs. The Gol could establish a NDRF, akin to a financial trust, which would disburse funds quickly after a disaster to allow for rapid post-disaster operations. It could be managed

by the Ministry of Finance and the BNPB. It could rely on a combination of financial instruments (including reserves, contingent credit and insurance) to respond quickly to the post disaster needs. This Facility could build on the successful example of the national disaster fund, Mexican Fund for Natural Disasters (FONDEN).



The NDRF could be established through a non-profit entity BLU under the existing legal **framework**. The existing legal structure, as outlined in Law 24/2007 on Natural Disaster Management, offers an enabling framework for the establishment of the proposed NDRF, through the amendments of the Government Regulation Number 22/2008. Several options could be considered for the financial management of the NDRF under the current legal and regulatory framework, including the expansion of the scope of the current Contingency Fund and the integration with the On-Call Fund as well as sectoral and sub-national contingency budgets. Under Law 1/2004 of State Treasury, a non-profit entity Badan Layanan Umum (BLU) could be established within a line ministry or government agency with

the purpose of providing public goods and/or services. An NDRF-BLU could be considered as an option in the short-term. The BLU could initially finance and manage social assistance grants for livelihood and housing recovery. Initial funding for the BLU could come as capital contribution from the regularization of a fraction of the current Rehabilitation and Reconstruction Fund.

A funding facility could be set up to provide bridge financing for post-disaster rapid recovery. In addition to the proposed BLU, Gol could set up a Bridging Funding Facility for Post Disaster Rapid Recovery. This Facility could be initially financed from a contingent credit. This line of credit could be used as a revolving fund, where funds would be drawn

down when budget liquidity is insufficient (usually at the end of fiscal year) and it would be replenished at the beginning of the following fiscal year. The Facility could provide funding to the BLU or to other line ministries and/or provincial and local governments to undertake urgent recovery activities that cannot be delayed until a new fiscal year starts.

The GoI could support the establishment of a disaster risk insurance program for key public assets in partnership with the private insurance industry. Most of the public assets, including critical assets such as hospital and schools, are not currently insured against natural disasters. This program would aim to offer technical assistance to the public entities in the design of their catastrophe insurance coverage of public assets. Standardized terms and conditions for the property insurance policies would be developed, which would assist public managers in identifying their risk exposure and their insurance needs. The program could also structure a national insurance portfolio of public assets to be then placed on the private (re)insurance market. A national property catastrophe insurance program for public assets would create economies of scale and diversification benefits, thus lowering reinsurance premiums. It would also provide incentives to the local entities to report their assets to the Central Government.

The Gol could promote property catastrophe insurance of private residential dwellings. Building on the example of Turkey, the Gol could strengthen its partnership with the private insurance sector to further develop property catastrophe insurance of private residential dwellings. In particular, the insurance supervision of property catastrophe insurance could be strengthened.

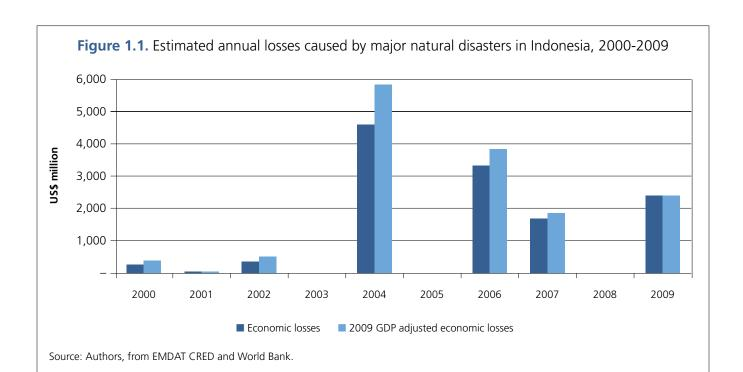
The Gol could establish a Joint Disaster Reserve Fund for Indonesia's local governments. The Fund would build on risk diversification to offer Indonesian provinces/municipalities access to immediate non-earmarked liquidity in case of disasters at the lowest possible cost. Building on the successful example of the Caribbean Catastrophe Risk Insurance Facility (CCRIF), the Fund would act as a joint reserve mechanism for the provinces/municipalities of Indonesia. Participating local governments would contribute to the Fund based on their own risk profile and desired coverage level. These contributions would be used to maintain a reserve level sufficient to absorb annual payouts to local governments affected by adverse natural events. The Fund could also benefit from initial contributions from the central government and/or the donor partners. To manage the potential variability in financial outflow from the fund, the Fund could secure additional financial capacity on the international reinsurance and capital markets.

The implementation of a national disaster risk financing strategy would require significant institutional capacity building. Disaster risk financing is one component of a comprehensive fiscal risk management strategy, which requires specific financial and actuarial expertise. Major capacity building on disaster risk assessment and management of natural disasters would be required to develop and use financial tools to guide the Gol in its national disaster risk financing strategy.



According to a global risk analysis by the World Bank, Indonesia is among the top 35 countries that have high mortality risks from multiple hazards. Approximately 40 percent of the population at risk, that is, more than 90 million lives. The increase in population and assets exposed to natural disasters, combined with the rise in the number and intensity of hydro-meteorological events resulting from climate change, may further increase the economic and human impact of natural disasters in Indonesia. See Annex 1 for a description of key hazards in Indonesia.

The annual economic impact of natural disasters is estimated at 0.3 percent of Indonesia's GDP. Over the last 10 years, the annual average cost of natural disasters in Indonesia is estimated at 0.3 percent of national GDP or US\$1.5 billion (EMDAT CRED). A summary of losses to major natural disasters over the past decade can be found in Figure 1.1 below. It is estimated that a major earthquake (occurring once every 250 years) could cause losses in excess of 3 percent of national GDP.



Note: Years 2003, 2005 and 2006 showing no disaster losses is the consequence of the definition of disasters by EMDAT CRED, which reports

only major disasters. Hence the economic impact of an accumulation of small disasters is not reported in the EMDAT CRED database.

Natural disasters have a larger economic impact at local and sub-national levels. The economic impact of the 2004 earthquake in the province of Aceh was estimated at US\$4.5 billion (i.e., one percent of national GDP), which represents 54 percent of the provincial GDP. Likewise, the 2006

earthquake in the province of Yogyakarta caused losses estimated at 30 percent of regional GDP. The regional economic impact of recent disasters can be found in Table 1.1.

Event	Province	Estimated losses (US\$ billions)	Estimated Losses (% regional GDP)
Tsunami (2004)	Aceh	4.5	54%
Earthquake (2006)	Yogyakarta	3.1	41%
Earthquake (2009)	West Sumatra	2.3	30%

Table 1.1 Impact of selected natural disasters on regional GDP

Source: Authors, from EMDAT CRED and World Bank.

The high frequency of disasters has an important impact on public expenditures. According to the Gol disaster data¹, between 2001 and 2007 alone, there have been more than 4,000 occurrences of disasters including floods (37 percent), droughts (24 percent), landslides (11 percent), and windstorms (9 percent). Loss to public infrastructure and private dwellings, mostly uninsured, has created a major burden on public expenditure to restore affected facilities.

Indonesia's Law on Natural Disaster Management of April 2007 provides a framework for disaster risk management in Indonesia. The adoption of Law 24/07 on Natural Disaster Management emphasizes the importance of disaster risk management for the Gol. The Disaster Management Law established a dedicated agency to deal with disasters, the National Disaster Management Agency (BNPB), where previously only an ad-hoc inter-ministerial council existed. BNPB is empowered with a strong mandate to coordinate the line ministries in implementing preventative measures and leading recovery from the impact of disasters. In line with the law, all 33 provinces and 306 districts (out of 450+) have established a disaster management agency. However not all established agencies have been given proper budget, staffing and equipment. As of July 2011, this process is still ongoing.

The National Action Plan for Disaster Risk Reduction 2010-2012 promotes the implementa-

tion of a national disaster risk financing strategy. Indonesia is among the first developing countries in Asia to formulate a national action plan for disaster risk reduction (NAP-DRR). The second NAP-DRR covering the period 2010-2012 calls for the implementation of a national disaster risk financing strategy within a three year time frame. The strategy will include budget reserve funds and disaster risk transfer instruments such as insurance.

provided technical assistance for the development of a national disaster risk financing strategy. The non-lending technical assistance aims to: i) assess the fiscal exposure of the Gol to natural disasters; ii) propose options for the development of a national strategy for the financial protection of the state against natural disasters; and iii) promote property catastrophe risk insurance for public and private dwellings. This technical assistance is part of

the broader assistance of the World Bank to the Gol

on disaster risk management and climate change

adaptation.

At the request of the GoI, the World Bank has

Disaster risk financing and insurance is one of the five pillars in the proactive and strategic framework for disaster risk management (DRM) promoted by the World Bank. The World Bank has been promoting a pro-active and strategic framework for DRM. This framework is based on five pillars: (i) risk assessment, (ii) institutional capacity building, (iii) risk reduction investments; (iv) emergency preparedness; and (v) disaster risk financing and insurance. Despite prevention and mitigation efforts, no country can fully insulate itself against major natural disasters. Disaster risk financing and

¹ DiBi database (Data and Information on Disaster in Indonesia), National Disaster Management Agency (BNPB). http://dibi.bnpb.go.id/.

Advancing a National Disaster Risk Financing Strategy - Options for Consideration

insurance allows countries to increase their financial response capacity in the aftermath of a disaster and to reduce the economic and fiscal burden of natural disasters by devising financial strategies combining post-disaster financing (for example, post disaster credit) and ex ante risk financing (for example, reserves, contingent credit and risk transfer instruments like insurance).

This report presents the main findings and recommendations of the technical assistance. It consists of five chapters including this introduction. Chapter 2 presents a preliminary financial disaster risk assessment for Indonesia and focuses particu-

larly on the fiscal impact of natural disasters. Chapter 3 provides an overview of the budget process for the financing of natural disaster losses for each of the three post-disaster phases: emergency response, recovery, and reconstruction. Chapter 4 provides a short description of the state of the private catastrophe insurance market. Chapter 5 is devoted to a review of options for the future financing of natural disaster recovery and reconstruction expenditures in Indonesia. This section includes options for sovereign risk financing and for the promotion of commercial catastrophe insurance for the private property sector. The report is complemented by fourteen technical annexes that offer further analyses and results.



A regulatory framework for post disaster financing has been established by the GoI and is described under Law 24/2007. It provides the definition of natural disasters and identifies the responsibilities of the central and local governments as well as the functions and duties of the National and Regional Disaster Management Agencies. The regulation outlines the disaster risk financing framework, which is a shared responsibility between the central and local governments, stipulating the three phases of a disaster as: emergency, recovery, and reconstruction. Additional provisions not included in Law 24/2007 regarding the management of disaster events follow Government Regulation (GR) 21/2007 on disaster response, and GR 22/2007 on financing and management of natural disasters. Finally, Law 33/2004 stipulates how local authorities can request emergency funds from the Central Government in case of a disaster. See Annex 13 for a detailed description of the post-disaster operational phases.

The financial responsibility of central and local governments is defined by Law 24/2007 and further elaborated in GR 22/2008. Major disasters are financed with support from the central budget through exceptional transfers to the provincial budgets. Post-disaster financing of minor scale disasters are generally assigned to the local and provincial governments. Central Government financing of recovery efforts must be approved by parliament with funds being drawn from the State's General Treasury (Bendahara Umum Negara) and disbursed through the Rehabilitation and Reconstruction Fund. However, the definition of major disasters receiving assistance from the Central Government and minor disasters that do not receive Central Government funding is unclear.

According to the Law 24/2007, the government is responsible for the post-disaster financing of: i) emergency/relief operations; ii) recovery and reconstruction of public infrastructure and buildings; iii) (partial) financial assistance for the reconstruction of private dwellings². Damage and loss assessment reports

2 Experiences from several recent disasters show that the

from recent major disasters show consistent ranking of reconstruction needs, with housing accounting for the largest needs, followed by public infrastructure (primarily roads, schools and health facilities).

The source of emergency response funds, covering the first weeks after a disaster, depends on whether the event is declared a National Disaster or disaster of national significance³. If so, the Central Government takes responsibility through BNPB with line ministries and the BNPB disbursing resources through their "On call" funds for emergency response. "On call" funds are a separate line of the budget that can be engaged to support post-disaster early recovery activities while emergency status is still in effect. If not declared a National Disaster, local governments provide financing through their contingency budgets.

Budget appropriations for post-disaster recovery activities, financed through the Rehabilitation and Reconstruction Fund, are made during the budget discussions at the Parliament. Budget preparation and approval affects the availability of additional financing resources in specific months of the year; budget preparation (before December) and mid-year budget revision (June). Timing of assistance is also contingent on any delays in the preparation process, while the regulations for budget revisions and evaluation also affect the flexibility for reallocations of funds.

public financial contribution for the reconstruction of private dwellings greatly varies by disaster event. For example, in the case of Central Java earthquake (2006), households of heavily damaged houses received a maximum of IDR20 million (US\$2300). In the disaster of West Java and West Sumatra (2009), the affected households received IDR15 million (US\$1800) for houses with heavy damage, IDR5 million (US\$600) for medium damage, and IDR1 million (US\$120) for low damage.

3 In the cases of five recent disasters (West Java and West Sumatra earthquakes of 2009, Wassior flash flood, Mentawai tsunami, and Mt. Merapi eruption of 2010), the Government did not declare them as national disasters. However, the Government considered them as disasters where supports from the National Government is required in both response and recovery phases.

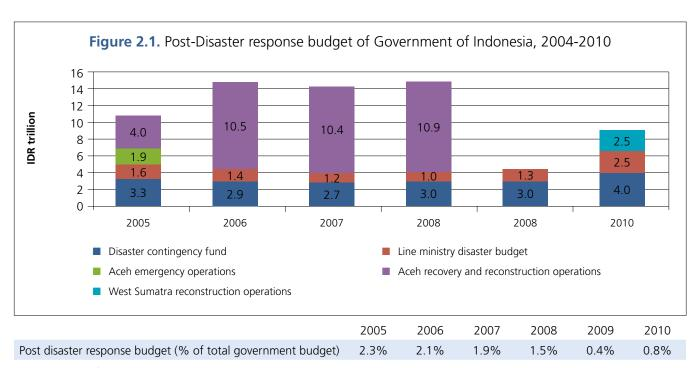
Identification and transfer of funds for post-disaster reconstruction can take several months, depending on when during the fiscal year a disaster strikes. For example, the Aceh tsunami occurred on December 26, 2004, at the end of the fiscal year, when the budget allocation for the next fiscal year had already been approved. Major additional budget appropriations for disaster response had to be completed through the mid-year budget revision in 2005, affecting the need for additional financing for emergency response. In contrast, the Yogyakarta earthquake occurred on May 29, 2006, just in time for the mid-year budget revision that started in June, resulting in faster execution of funds.

During the recovery phase, covering approximately the first three to six months after a disaster funds are available through the Rehabilitation and Reconstruction funding assistance for major disasters. Every year, the Gol sets aside a specific budget allocation for rehabilitation and reconstruction through the Rehabilitation and Reconstruction Fund to provide resources to recover from recurrent events that occurred in the preceding years. The use of these funds requires parliamen-

tary approval as the fund is drawn from the State's General Treasury. This allocation was IDR 4 trillion (US\$450 million) in 2011 (up from IDR 3.8 trillion in 2010 and IDR 3 trillion in 2009).

Reconstruction resources are made available by the Central Government. These funds usually come from the reallocation of capital expenditure budgets of next fiscal years, and/or drawn from the unexpended budget of the previous years. The disbursement of these resources can take one year or more.

The overall post-disaster response expenditures of Gol represented less than one percent of the total government budget in 2010. It included IDR 4 trillion from the Rehabilitation and Reconstruction Fund and IDR 2.5 trillion from the budget of the line ministries. It also included IDR 2.5 trillion for the reconstruction operations of the West Sumatra earthquake. About IDR 38 trillion (US\$4.5 billion) in post-disaster emergency and reconstruction expenditures were financed by the Gol following the 2004 Aceh tsunami. See Figure 2.1.



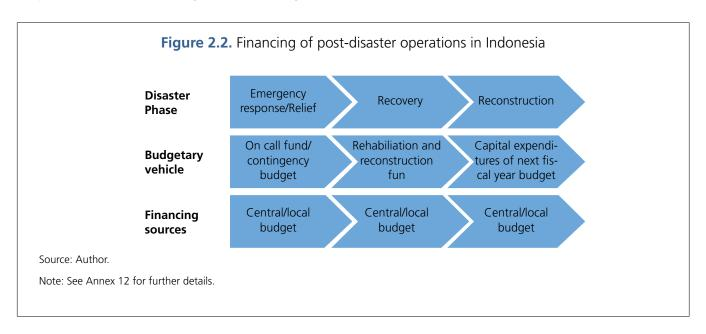
Source: Ministry of Finance.

Donor assistance can represent a significant, although uncertain, part of the financing of natural disasters and is likely to decrease in the future. For example, most of the reconstruction financing after the tsunami in Aceh in 2004, which caused losses estimated at US\$4.5 billion, was financed through donor assistance. In contrast, donor assistance represented less than 30 percent of the financial resources required in the case of the Yogyakarta earthquake, which caused losses of US\$3.1 billion. Given the economic growth of Indonesia (and Indonesia being now part of the G20), it is likely that the donor assistance will decrease in the future, as Indonesia has larger domestic financial capacity to cope with the economic losses caused by natural disasters.

From Municipal to Central post-disaster recovery financing. In the aftermath of a disaster, the district government establishes a recovery plan. This plan is expected to be financed out of its own budget (on contingency line and/or post-disaster budget reallocation). In case the recovery budget exceeds 20 percent of the total budget, the district govern-

ment can ask the provincial government for budget support, or directly request support from the central government. If additional financing is still needed, the provincial government asks the central government for budget support. The post-disaster evaluation committee, which assesses the financing needs, includes representatives of government entities and is chaired by BNPB. Once approved by the evaluation committee, a financial request is submitted by BNPB to the Ministry of Finance. The Ministry of Finance seeks approval for the financing plan from Parliament during the semi-annual budget revision. Budget support from the Rehabilitation and Reconstruction Fund is then transferred to the local governments. The recovery activities are executed by the local government and the line ministries under the coordination of BNPB and BPBD.

The remaining part of this chapter further describes the role and responsibility of the local and central public entities for each of the three post-disaster phases. Figure 2.2 below summarizes the main sources of post-disaster financing. Additional information can also be found in Annex 12.



Emergency Response/Relief Phase

During the first few weeks after a disaster, the emergency response phase includes activities such as rescue and evacuation, and the provision of basic supplies (e.g., food, water), health services, and emergency shelters.

Funds for emergency response activities are immediately available from a variety of sources, depending on the size of the disaster. The local governments use their own financial resources for emergency response through their contingency budget line. If these funds are not sufficient, funds may be provided by the provincial government. In the event of a disaster, BNPB disburses funds from its "on call" fund.

Post-disaster emergency response operations are mostly executed by local governments and financed through their own contingency budget at a relatively fast speed. Local governments do not have specific "on call" funds to be triggered after a disaster, but instead draw monies from their contingency budget line. These funds are quick-disbursing budget items that can be immediately executed after a disaster. Provincial governments also allocate a portion of their budget for unforeseen events such as natural disasters and other non-planned activities through a contingency budget line. Due to the contingent nature of this budget item, funds can only be used for emergency response and cannot be allocated for activities that can be planned in advance, such as reconstruction.

The BNPB ensures coordination of emergency response activities through its "on call" fund. In the event of a National Disaster, "on call" funds are transferred to the local governments through the local disaster agencies BPBD. For larger disasters Ministry of Social Affairs is involved in emergency response operations using their own "on call" fund within their budget. In addition, some portion of the Rehabilitation and Reconstruction Fund can be used as "on call" funds.

Recovery Phase

The recovery phase (also called rehabilitation phase) starts after the emergency response phase and lasts 3 to 6 months. During this post-disaster phase, lifeline infrastructure (water, electricity, sanitation, etc) and key public buildings (hospitals, bridges, etc) are repaired. Housing rehabilitation assistance is also provided to the affected households.

The type of financial assistance provided during the recovery phase depends on the severity of the event. According to the government regulation GR 21/2007, if the disaster damage is less than 20 percent of the municipal budget, recovery is financed at the local level. If the disaster damage exceeds 20 percent of municipal budget, assistance is provided by the provincial government. If additional funds are required, they are provided by the Central Government through the Rehabilitation and Reconstruction Fund. It should be noted that in the rule is not always followed in practice.

The Rehabilitation and Reconstruction Fund may offer budget resources for the financing of natural disasters. The current Rehabilitation and Reconstruction Fund (Dana Rehabilitasi dan Rekonstruksi⁴), which is the continuation of funding assistance practice for post-disaster previously managed by the Coordinating Ministry for Social Welfare, is voted by the Parliament in the annual budget. It is not a multi-year reserve fund, but instead, a line item that is renewed every year on the basis of proposal from the executive branch (i.e., today from BNPB). The GR 22/2008 stipulates a Disaster Contingency fund. However, Article 6 (2) of the GR 22/2008 limits the use of the disaster contingency fund only for preparedness activities at the pre-

⁴ It should be noted that the term 'Dana Rehabilitasi dan Rekonstruksi' is not recognized in the GR 22/2008. Instead, article 6 (5) stipulates that: "Social assistance fund through grant is provided in the State Budget (APBN) for activities at the post-disaster stage". The current practice of requesting to parliament to draw from contingent reserve at the State's General Treasury leads to the approved fund being called 'Rehabilitation and Reconstruction (RR) Fund'.

disaster stage, possibly mixing the term contingency with that of contingency plan, which indeed is a pre-disaster measure. This restriction contradicts the concept of 'contingent' being conditional of disaster events that may occur.

In practice disaster contingency funds are not specifically allocated, but instead are drawn from a contingency fund in the State's General **Treasury.** The current practice in providing funds for post-disaster rehabilitation and reconstruction has been to propose special budget allocation from the line item "others" (budget code 999) based on proposal submitted to the Parliaments to draw from the broad contingency reserve in the State's General Treasury (BUN). Proceeds are mainly used for postdisaster recovery expenditures and are predominantly targeted to the affected households (e.g., as social compensations). In 2011, IDR 4 trillion were allocated to this fund, or 0.4 percent of government expenditures. This allocation, referred to as Rehabilitation and Reconstruction Fund, represents a 5 percent increase from IDR 3.8 trillion in 2010 and a 33 percent increase from IDR 3 trillion in 2010.

To engage funds from the Rehabilitation and Reconstruction Fund, BNBP sends a proposal to the Ministry of Finance, which submits it to the Parliament for approval. The parliamentary budget process occurs annually and is revised halfway through each year. Recovery expenditures can also be financed during the fiscal year of the disaster through a budget reallocation of capital expenditures of the line ministries, but the funds available are limited and are not yet well coordinated.

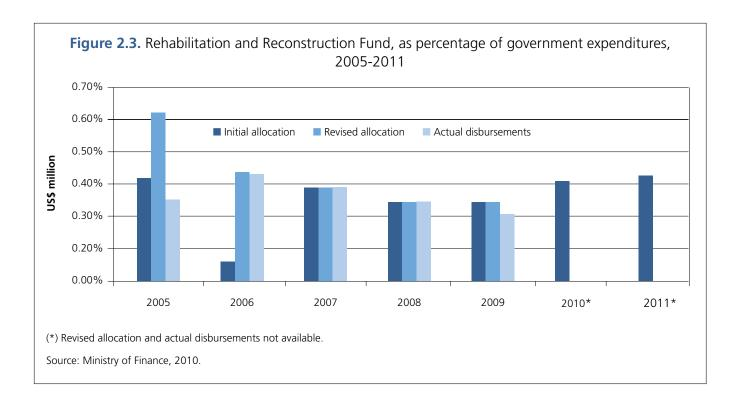
The current Budget Law does not allow for the fast disbursement of funds in case of disaster and can generate a liquidity crunch. Contrary to emergency spending from the "on call" funds, the execution of funds from the Rehabilitation and Reconstruction Fund to finance post-disaster recovery operations has to follow the state budget cycle. Recent experience shows that it can take several months to draw down funds from the Contingency Fund in BUN because any specific allocation and

disbursement must be approved by Parliament. This generates delays in post-disaster recovery and reconstruction operations. See Annex 2.

The size of the Rehabilitation and Reconstruction Fund can be revised based on past events and has remained relatively constant in recent years, except in 2011 where it increased significantly. Figure 2.3 shows the annual allocation to the Rehabilitation and Reconstruction Fund within the initial budget and the revised budget, as well as the actual disbursements, as a percentage of the total government expenditures. The major increase in 2005 in the revised budget is the consequence of the Tsunami in Aceh in December 2004. Likewise, the 2006 increase in the revised budget was voted by the Parliament to finance the emergency and recovery expenditures in the aftermath of the earthquake in Yogyakarta of May 2006. In 2007-2009, the initial budget allocation was enough to cover the post-disaster emergency and recovery activities, and no budget revision was needed. The Rehabilitation and Reconstruction Fund received an annual budget allocation of 0.3 and 0.4 percent of government expenditures in 2010 and 2011, respectively.

The Ministry of Social Affairs disburses livelihood grants and housing compensation to the households affected by a disaster, out of its own budget. The amount varies by disaster. For example, the grant distributed to disaster affected households in Wasior Papua in October 2010 was IDR 5,000 per person, per day, during the recovery phase (normally three to six months). The Ministry of Social Affairs receives an annual allocation for this purpose and if the funds are insufficient, the Ministry can request an additional allocation in the midyear budget revision.

The distribution of these grants can take some time. In the case of Aceh Tsunami in late December 2004, for example, the grants were received in May and June 2005, that is, five months after the occurrence of the disaster. In the case of Yogyakarta earthquake in May 2006, the grants were distributed between June and August 2006. See Box 2.1.



Box 2.1. Post-Disaster allocation of resources

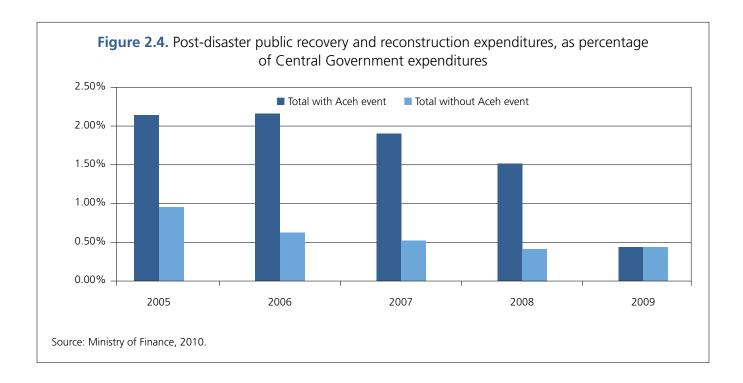
The 2006 Yogyakarta earthquake is an example of funds meeting recovery needs in a timely fashion. As the disaster occurred in May, the government was able to revise its budget in the mid-year budget revision of June in order to allow for the financing of post-disaster emergency and recovery operations. By October 2006, US\$270 million of the assessed needs for housing reconstruction were available for disbursement and the funds were distributed between October and December. The remaining US\$270 million was budgeted in the next fiscal year and was disbursed in 2007.

The 2009 West Java earthquake highlights the possible inefficiency resulting from the current budget approval process. Approximately one-third of the post-disaster recovery needs (about IDR 500 billion) was available in December 2009 from the Rehabilitation and Reconstruction Fund. However, the affected households waited until October 2010 (one year after the disaster) to receive the full amount because the second tranche was budgeted under the Rehabilitation and Reconstruction Fund of the next fiscal year.

Reconstruction Phase

The reconstruction of public assets is mainly financed from budget allocations of capital expenditures of future fiscal years. Figure 2.4 shows the total annual post-disaster expenditures in the government budget in 2005-2009, as a percent

of the total government expenditures. The tsunami in Aceh in December 2004 had a major impact on the post-disaster expenditures in the following fiscal years. Removing Aceh, and considering that recovery funds are equivalent to 0.3 percent of government expenditures in 2008 and 2009, reconstruction financing has been limited in recent years.



Line ministries are responsible for the reconstruction of their assets. The Ministry of Finance allocates budget to the capital expenditures budget line of each line ministry to allow them for the reconstruction of their assets damaged or destroyed by the natural disaster. The line ministries then transfer those funds to their regional offices. This reconstruction phase can take several years. Since the establishment of BNPB, line ministries have assumed in several occasions that BNPB is responsible to secure funding for all reconstruction needs⁵. This had further delayed the budgeting for the line ministries' assets as they tend to wait for possible top up funding.

The local governments are responsible for the reconstruction of their own assets. With the

implementation of regional autonomy and fiscal decentralization that began in 2001, regional governments receive transfers of funds from the Central Government to finance specific projects and activities. These funds constitute an essential component of the local budget revenues. For example, in 2009 total funds transferred from the Central Government to the regions represented 42 percent of the total state budget expenditures.⁶ Therefore, in case of a disaster, the local governments are expected to finance the reconstruction of their assets out their annual budget. In case of a major disaster, the Central government can exceptionally allocate additional funds for rehabilitation and reconstruction⁷.

⁵ The case of 2009 West Sumatra earthquake was a concrete examples of situation where some line ministries initially expected that BNPB will secure funding for them to repair assets under their responsibilities. It was finally recognized that Law 24/2007 does not remove the responsibilities of line ministries to repair damaged assets under their jurisdiction, whether the assets were damaged by disaster or otherwise.

⁶ These funds can reach 60 percent of state expenses if other national programs for decentralization are included. See Indonesia Finance and Budget Memorandum, 2010.

⁷ There have been mixed cases where the line ministries allocated sub-national grants to repair sub-national assets (e.g., DAK for Education in 2010 allowed the fund to be used to repair schools damaged by past disasters), and where BNPB provided subsidy grants to local governments to repair damages local assets (e.g., for repair and/or upgrade of local roads damaged by floods or earthquakes).



The assessment of the financial and fiscal risk related to natural disasters is the first step in devising disaster risk financing strategies. Such an assessment ideally requires both historic loss data and modeled losses from catastrophe risk models. This presents a preliminary fiscal risk profile of Government of Indonesia.

Indonesia has conducted post-disaster damage assessments to measure the physical and financial losses caused by adverse natural events for several years. The damage assessment procedure was upgraded in 2006 with the introduction of the PDNA system, based on the Economic Commission for Latin America and the Caribbean (ECLAC) methodology. This damage assessment system is intended to record direct physical damage to public and private property in order to facilitate post-disaster recovery and reconstruction financing decisions by government.

Contingent liability and post-disaster spending needs

The contingent liability of the government due to natural disasters creates major fiscal risk. However, the government's contingent liability is not clearly defined in the laws and thus makes the fiscal risk difficult to assess. Beyond its explicit contingent liability and its associated spending needs, such as the reconstruction of public assets and infrastructure, the Government may have a moral and social responsibility (implicit contingent liability) to assist the population in case of a disaster. For example, the Government provides not only emergency assistance (such as food, shelters, and medication) but also can finance recovery/reconstruction activities such as stimulus grants for rebuilding of low-income housing.

The contingent liability of the Gol related to natural disasters can be categorized in short term and medium term post-disaster spending needs. All financial resources do not need to be mobilized immediately after the occurrence of a disaster. In the aftermath of a disaster, immediate resources must be mobilized to fund post-disaster emergency and recovery activities. Once the recovery phase is completed, the GoI must mobilize longer term resources to meet reconstruction needs. In general, there are three broad categories of postdisaster spending needs for which the Government assumed contingent liability, namely: 1) repair of nationally owned public assets such as national roads, major water infrastructure, and national government buildings (typically in medium-term)); 2) repair of sub-nationally owned public assets such as provincial and district roads, schools, or local markets (typically in short-to-medium term); and 3) stimulus grants for livelihood recovery and housing reconstruction (typically in short term).

A major challenge for governments in the aftermath of a disaster is to access immediate liquidity to finance its short-term spending needs. While there are various financial instruments that can be mobilized for the post-disaster reconstruction phase, including additional credit and tax increases, financial instruments that ensure access to immediate liquidity after a disaster are more challenging to access. See Annex 5 which describes the potential financial instruments available.

Assessing the short-term post-disaster spending needs is essential. To devise a cost-effective disaster risk financing strategy, especially for the funding of short-term post-disaster public spending needs, it is critical to assess those possible public spending needs that create additional fiscal risk for the government.

Fiscal disaster risk modeling

The fiscal disaster risk profile of Indonesia, which reflects the government's contingent liability of natural disasters, should build on both historic disaster losses and simulated disaster losses. Historic disaster loss data, as reported by the provincial and the central governments, informs about the recurrent losses caused by small but fre-

quent disasters, such as localized floods, small earthquakes, etc. Simulated catastrophe losses are computed from catastrophe risk models for a specific peril, such as earthquake, and inform about possible catastrophe losses caused by a major disaster occurring once every 20 years or less frequently.

Probabilistic catastrophe risk models offer the government innovative tools to assess the financial exposure to natural disasters. Governments in both developed and developing countries are increasingly using catastrophe risk modeling techniques to guide their disaster risk management and financing decisions. Such tools allow for the probabilistic assessment of low-frequency, high severity disasters, such as a major earthquake or tropical cyclone occurring once every 20 years or less frequently. See Box 3.1.

The reinsurance company PT Maipark has developed an earthquake risk model for the insurance industry in Indonesia, which still needs some further technical improvements. While the hazard module relies on the state-of-the-art seismic technology and a unique catalogue of historical events, some further development would improve the model, such as the development of a set of country-specific vulnerability classes. This model is currently being used to develop scenario-based earthquake analysis to guide the Ministry of Finance in its fiscal risk management. See Box 3.2.

Box 3.1. Probabilistic catastrophe risk modeling

Financial disaster risk assessment for governments can be developed using inputs from probabilistic catastrophe risk models. This technique was originally developed by the insurance industry to assess the risk on a portfolio of assets and is increasingly used by governments to assess their exposure to adverse natural events. A typical risk model is made of the following modules:

Hazard module: This module defines the frequency and severity of potential perils (e.g. earthquake, tropical cyclone) at specific locations within the region of interest. This is done by analyzing historical frequencies and reviewing scientific studies performed on the severity and frequencies in the region of interest. This module then generates thousands of stochastic events based on historical data and experts' opinions.

Exposure module: This is a geo-referenced database of assets at risk, assigning a list of attributes (e.g., exact location, construction type, number of stories) for each asset. This information is used to determine the area's vulnerability, captured though vulnerability functions. At a larger scale, for example when analyzing an entire country, proxies are used to define the vulnerability of entire neighborhoods or even cities.

Loss module: This module combines the hazard module and the exposure module to calculate different risk metrics, such as the *annual expected loss (AEL)*, which is an expression of the long-term (for example, 1,000 years) average annual loss, and the probable maximum loss for a given return period, which represents the expected loss severity based on likely occurrence, such as the 1-in-50-year loss or the 1-in-100-year loss.

Risk matrices generated by probabilistic risk models can be used to complement historical analysis and are particularly useful to policy makers in assessing the probability of losses and the maximum loss that could be generated by major events (e.g. an earthquake affecting a major city or a cyclone affecting a major port).

Box 3.2. Scenario-based earthquake risk analysis for Ministry of Finance

The fiscal department of Ministry of Finance (BKF) set up a working group to develop an earthquake risk model to be used for the fiscal strategy against natural disasters. This working group includes the Bandung Institute of Technology, the private reinsurance company PT Maipark, the Ministry of Public Works, BKMG, LIPI, and the Geological Agency.

The model builds on the earthquake hazard model developed by PT Maipark. An exposure database (including both public and private assets) will be developed with assistance from the World Bank and the Australia-Indonesia Facility for Disaster Reduction.

A scenario-based analysis will be conducted to assess the economic and fiscal impact of major earthquakes, including probable maximum losses of selected earthquake events. Three areas have been selected for in depth scenario analysis including: i) area of Sunda Straits; ii) coastal area of Central and East Java; and iii) Nusa Tenggara Barat near to Bali island. These areas were selected based on their high vulnerability and economic importance.

A disaster risk modeling and management tool, called Risk-in-a-Box is under development. This initiative, undertaken by BNPB with support from the World Bank, the Global Facility for Disaster Reduction and Recovery (GDFRR) and the Australia-Indonesia Disaster Risk Facility (AIDRF), aims to guide disaster risk management decisions by providing detailed risk assessment. The purpose of Risk-in-a-Box is to develop a tool, to be run on laptops, that will model impacts of different hazard events on population or infrastructure according to given guidelines. The objective of the tool is to support the overall process of sub-national risk assessments in Indonesia and the software developed is likely to be useful more broadly as a general impact modeling tool.

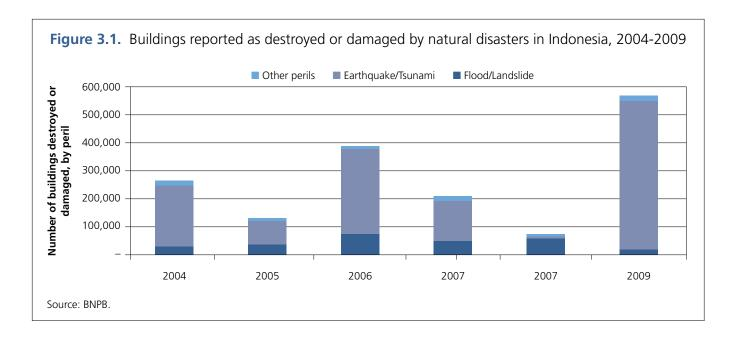
An analysis of historical losses should complement the earthquake risk modeling approach.

The Indonesian earthquake model, once completed, can assist the Ministry of Finance in identifying the fiscal impact of major disasters. However, such an approach: (i) is limited to earthquake risks; and, (ii) does not efficiently capture the more recurrent losses usually caused by localized floods or landslide. Recurrent localized losses must be taken into account since the accumulation of such events can create significant fiscal losses for the government.

Preliminary fiscal disaster risk profile of Government of Indonesia

The public spending needs related to postdisaster recovery and reconstruction operations are difficult to trace. As a first attempt to assess this fiscal disaster risk in Indonesia, historic budget expenditures related to natural disasters are used to estimate the impact of natural disaster on the government budget. Unfortunately, such data is not easily available because most of the post-disaster expenditures are not identified as such in the budget. This is particularly true for the recovery expenditures to be financed during the year of the disaster. Reconstruction activities, which usually start several months after a disaster, are typically planned in the budget of future fiscal years and thus may be easier to trace.

The fiscal disaster risk related to the public spending needs for post-disaster recovery operations is estimated using the number of buildings affected by disasters, as reported by BNPB. Post-disaster recovery expenditures financed by the government in the first months after a disaster are estimated using an indirect approach based on the number of buildings damaged or destroyed as reported by BNPB. Figure 3.1 shows the num-



ber of buildings reported by BNPB as destroyed or damaged by natural disasters over the period 2004-2009.8 It should be noted that the number of buildings destroyed was significantly higher in 2009 compared to the previous years (including the 2004 year where the Tsunami in Aceh occurred).

The fiscal cost of a building reported as destroyed or damaged is estimated at US\$1500. Based on recent disasters in Indonesia, it is estimated that the Gol allocates on average US\$1,500 for every house destroyed or damaged by a disaster. A portion of this cost is the direct financial compensation for the affected households and the remaining

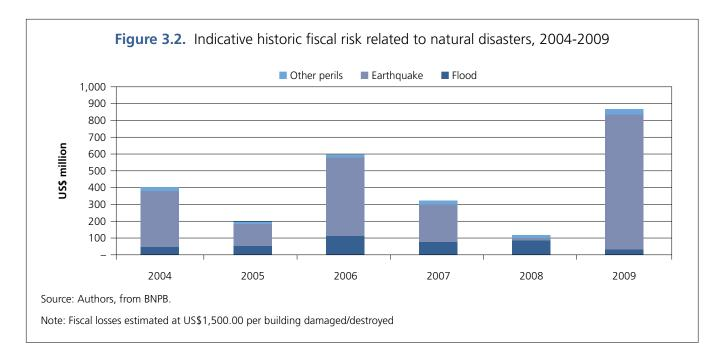
Actuarial techniques have been used to provide preliminary estimates of future possible public spending needs for post-disaster recovery operations. Public spending data of past events, as estimated from the number of buildings destroyed and damaged, have been used to fit a parametric distribution and simulate possible future spending needs (or fiscal losses) related to natural disasters. In particular, the risk metrics such as the annual expected loss (AEL) and the probable maximum loss (PML) have been estimated. The AEL is an estimate of the long-term annual average loss, after accounting for historic trends in the historic data. The PML is defined as an estimate of the maximum loss that

is for the reconstruction of critical public assets. 9 See Figure 3.2.10

Eonger time series is available but the analysis of the data seems to show a structural break in BNPB data on buildings destroyed or damaged by natural disasters following the 2004 Tsunami. This structural break, possibly caused by a change in reporting practices, means that BNPB data on buildings damaged or destroyed between 2004 and 2009 is likely to be more relevant for estimation of future experience than data before 2004

Experiences from several recent disasters show that the public financial contribution for the recovery of private dwellings greatly varies by disaster event. For example, in the case of Central Java earthquake, households of heavily damaged houses received a maximum of IDR 20 million. In the recent disaster of West Java and West Sumatra, the affected households received IDR 15 million for houses with heavy damage, 5 million for medium damage, and IDR 1 million for low damage.

The actuarial model developed to assess the fiscal risk related to natural disasters allows for any value of fiscal cost of a destroyed or damaged building.



is likely to arise on the occurrence of an event or series of events considered to be within the realms of probability, ignoring remote coincidences and possible but unlikely catastrophes. For example, a PML with a 100-year return period is the estimated loss caused by an event occurring once every 100 years on average (or with a 1 percent chance per year on average). Two actuarial methods have been tested. First, historic fiscal loss data over the period 2004-2009 are used to fit a parametric distribution (Actuarial Method 1). Second, historic fiscal loss data, adjusted over the period 2000-2009 using a linear trend, are used to fit a parametric distribution (Actuarial Method 2).¹¹ ¹²

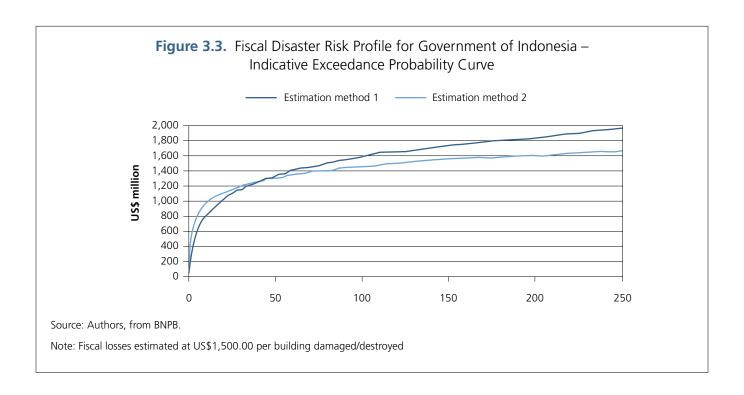
The preliminary fiscal disaster risk analysis suggests that the annual fiscal disaster losses are in the range of US\$420-500 million and that once every 100 years these losses are close to US\$1.5-1.6 billion. Figure 3.3 below shows the

indicative fiscal loss excedance curve, the indicative AEL and selected PML. In an average year, the fiscal losses are estimated in the range of US\$420-550. Every 10 years they could exceed US\$800-950 million; and every 100 years, losses could be in excess of US\$1.5-1.6 billion. It should be noted that the AEL is mainly driven by high frequency, low severity events such as floods and landslides, while the PMLs with return periods of 50 years and more are mainly driven by low frequency, high severity events such as earthquakes and tsunamis.

Although this fiscal disaster risk analysis should be seen as preliminary, it provides the Gol with order of magnitude of their possible public spending needs for post-disaster recovery operations. As discussed before, the above actuarial analysis, which uses estimated historic fiscal loss data, should be complemented by catastrophe risk modeling techniques, particularly for the assessment of future possible losses caused by major disasters, like earthquake. However, the analysis above does provide a preliminary fiscal risk profile of natural disasters for the Gol, to be used to guide the Gol in the development of a national disaster risk financing strategy (see Chapter 5).

A simple linear detrending method (statistically significant) is applied to the historic fiscal loss data. This upward linear trend captures increase in asset exposure, better damage reporting system, etc.

Although this report presents figures assuming that fiscal losses follow a Log-Normal distribution, the results are broadly robust to alternative distributional assumptions.



	Actuarial Method 1	Actuarial Method 2
Indicative risk metrics	US\$ million	US\$ million
Annual Expected Loss	423	554
Probable Maximum Loss:		
10 year return period	796	945
50 year return period	1,320	1,299
100 year return period	1,570	1,448
150 year return period	1,725	1,550
250 year return period	1,947	1,647



Indonesia's non-life insurance market is under-developed. The non-life insurance market in Indonesia is less developed than in its neighboring countries. The non-life insurance penetration rate, measured as a percentage of GDP, is estimated at 0.6 percent in Indonesia compared to 1.6 percent in Malaysia and 1.1 percent in Thailand.

The current insurance regulatory framework does not monitor or control catastrophe risk. There is no specific regulatory treatment of catastrophe risks, such as specific capital or reinsurance protection requirements or catastrophe reserves.

Private property catastrophe insurance

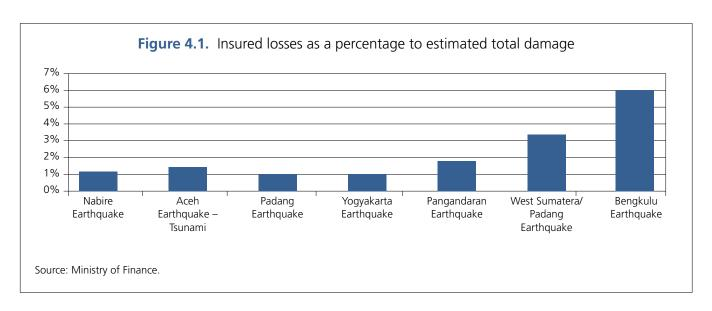
PT Maipark is the only specialized earthquake insurance company in Indonesia. The General Insurance Association of Indonesia, supported by the GoI and the Bureau of Insurance, established the specialized catastrophe insurance company PT Maipark in 2004. The mandate of this insurer, owned by the domestic non-life insurance companies, is to: i) promote discipline and proper handling of earthquake insurance; ii) set a benchmark for earthquake

insurance pricing; iii) develop a hazard and exposure database for earthquakes; and, iv) build local capacity for earthquake resilience. A full description of Maipark can be found in Annex 3.

Earthquake insurance penetration is very low with less than 5 percent of assets insured (mainly commercial and industrial assets). The volume of Maipark's coverage for non-life catastrophic insurance was estimated at US\$2.6 billion in 2008. However, market penetration is increasingly quickly. Premiums written in 2009 totaled US\$8.8 million compared to US\$6.5 million in 2008, a growth rate of 27 percent. The maximum commission paid on earthquake cessions is 8.5 percent.

Recent earthquake events show that insured losses represent less than 10 percent of the damage. Out of the estimated US\$4.5 billion damage caused by the Tsunami in 2004, less than 1.5 percent were insured. About 6 percent of the damage caused by the earthquake in Bengkulu in 2007 was insured. See Figure 4.1.

Estimates of economic losses vary according to sources and methodologies, estimates as high as 12% have been released by entities in the private sector.




Earthquake insurance premium rates vary by zone and type of buildings. Earthquake premium rates, developed by Maipark and approved by the Insurance Association, vary by zone (5 zones), use (commercial and industrial, residential) and type of construction. They vary from 0.85 per mill to 4.7 per mill of the total sum insured. See Annex 3 for additional coverage details.

Other forms of catastrophe risk insurance have been piloted, such as a microinsurance against **floods.** Developed by Whana Tata in 2009, this product was established in partnership with the German development agency GTZ and the reinsurer Munich Re. This product is not a property insurance product, as the payout is not based on actual property losses. Rather it serves as livelihood coverage against floods, providing immediate cash to the insured households located in flooded areas. This binary insurance product is sold for IDR 50,000 and pays IDR 250,000 when flooding in Jakarta reaches a certain predefined level. Coverage cards (or several) can be purchased by any person that can prove residence in the covered area, which was available in 23 sub-districts of Jakarta, and about 500 cards were sold through local insurance agents. The program was not renewed in 2010.

Catastrophe risk insurance of public assets

Public assets are usually not insured for catastrophic events, although some provinces/municipalities have begun insuring their critical assets. Assets owned by the Central Government are not insured, and similar to many developed countries, the Central Government is, de facto, its own insurer. However there have been recent initiatives in some provinces to insure selected public assets against natural disasters. The West Sumatra Province government has insured its local assets against earthquake risks since 2008. This insurance coverage protects 42 local government buildings, four hospitals, 73 local government official and guest houses. The insurance premium is paid from a specific budget item "expenditure for insurance of local government assets". Total insurance premiums were around IDR 200 million in 2010. The first claim experience was after the earthquake of September 2009 and was settled in May 2010 (i.e., seven months after the earthquake) for an amount of IDR 20 billion.

The municipality of Yogyakarta has insured its public assets since 2003, including government buildings, schools, hospitals, traditional market places, and motor vehicles. After the 2006 earthquake, the municipality received a payout of IDR3.4 billion, which represents 14 times the annual premium that year In addition to protecting public assets, the municipality plans to set up compulsory property catastrophe insurance for private dwellings with insurance premiums bundled with the land and property tax (PBB) payment.



A national disaster risk financing strategy should be designed to improve the capacity of the GoI to access immediate financial resources in case of natural disaster while maintaining its fiscal balance. Building on the country disaster risk financing framework promoted by the World Bank, six options for a comprehensive disaster risk financing in Indonesia are discussed below. Table 5.1 presents a summary of the proposed options.

Table 5.1. Options for a national disaster risk financing strategy in Indonesia

Timeframe	Options for disaster risk financing
Short Term	Develop financial disaster risk assessment tools
Short Term	Develop a national disaster risk financing strategy relying and risk retention and risk transfer
Short Term	Establish a National Disaster Reserve Fund as fast-disbursement mechanism for the financing of post-disaster operations
Medium Term	Establish a disaster risk insurance program for public assets
Medium Term	Promote property catastrophe risk insurance of private dwellings
Longer Term	Establish a Joint Disaster Reserve Fund for Indonesia's Local Governments

Develop financial disaster risk assessment tools

The design of a national disaster risk financing strategy starts with a detailed disaster risk assessment. Catastrophe risk modeling techniques can complement the actuarial analysis of historic loss data to assess the financial and fiscal exposure to natural disasters.

Hazard modules for major perils should be developed. PT Maipark has developed an earthquake hazard module, based on a unique catalogue of historic earthquakes. A flood hazard module could also be developed for major urban areas like Greater lakarta.

A national geo-referenced exposure database should be built. This database would include attributes of public and private buildings and infrastructure exposed to natural disasters, such as schools, hospitals, public buildings, roads, bridges. It could also include information on private assets such as houses. This database, combined with the catastrophe risk model, would allow, among other applications, for the assessment of the financial and fiscal impact of natural disasters. This information would also be critical for the insurance industry to offer sustainable and affordable property catastrophe insurance products.

A financial catastrophe risk model should be developed for Ministry of Finance. The earth-quake risk model could be the basis of a financial catastrophe risk model to be used by the Ministry of Finance. This model would include an actuarial/financial model that would build on the modeled losses of the catastrophe risk model and the historic losses. This tool would assist the Ministry of Finance in the design of the national disaster risk financing strategy, including the size of the annual budget allocation to the Rehabilitation and Reconstruction Fund and any disaster risk transfer strategy (such as insurance). Such a financial model is currently being used by the Ministry of Finance in Mexico. See Box 5.1.

Develop a national disaster risk financing strategy

The national disaster risk financing strategy should rely on a risk layering approach. This approach offers an optimal mix of risk retention (through reserves/contingency budget and contingent credit) and risk transfer such as insurance. See Annex 5 for further details and a comparative analysis of risk financing and risk transfer products.

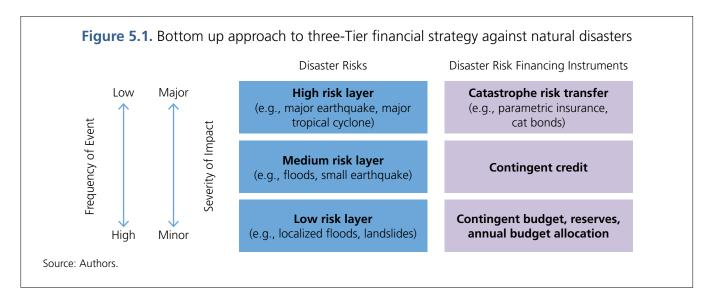
Disaster risk layers could be financed through an optimal combination of financial instruments. Figure 5.1 depicts the three tiered financial strategy described below.

Box 5.1. R-FONDEN – The financial catastrophe risk model of Ministry of Finance in Mexico

The Government of Mexico developed, for its national disaster fund FONDEN, a catastrophe risk model called R-FONDEN. This probabilistic risk model offers catastrophe risk analysis for four major perils (earthquake, floods, tropical cyclones, and storm surge), for infrastructure in key sectors (education, health, roads, and low-income housing) at the national level, state level and sub-state level. The analysis can be performed on a scenario-basis or on a probabilistic basis.

R-FONDEN takes as input a detailed exposure database (including details of buildings, roads and other public assets, and produces) as outputs risk metrics including AEL and PML.

This model is currently used by the Ministry of Finance, in combination with the actuarial analysis of historic loss data, to monitor the disaster risk exposure of the portfolio of FONDEN and to design disaster risk transfer strategies, such as the placement of indemnity-based reinsurance and the issuance of catastrophe bonds.



- Low Risk Layer (with return period up to 4 years): The annual budget allocation/contingency budget could finance recurrent disaster losses. An annual budget allocation would finance recurrent disasters such as localized floods, landslides, or minor earthquakes.
- Medium Risk Layer (with return period between 4 years and 20 years): Contingent credit would finance more severe, but less frequent, disasters. This budget instrument would allow The Gol to draw down funds quickly after a natural disaster. The Gol may consider the World Bank
- Development Policy Loan with Catastrophe Deferred Drawdown Option, (DPL with Cat DDO). See Box 5.2.
- High Risk Layer (with return period higher than 20 years): Low frequency, high severity risks can be transferred to the international capital/reinsurance markets through catastrophe reinsurance, cat bonds and/or cat derivatives. Disaster risk transfer instruments, such as disaster insurance, would finance major disasters. The Gol could purchase parametric insurance against major disasters like earthquakes or tropical cy-

Box 5.2. World Bank Catastrophe Deferred Drawdown Option

The Development Policy Loan (DPL) with catastrophe draw down options (Cat DDO) offers a source of immediate liquidity that can serve as bridge financing while other sources (e.g. concessional funding, bilateral aid or reconstruction loans) are being mobilized after a natural disaster. Borrowers have access to financing in amounts up to US\$500 million or 0.25 percent of GDP (whichever is less). The Cat DDO has a "soft" trigger, as opposed to "parametric" trigger; funds can be drawn down upon the occurrence of a natural disaster resulting in the declaration of a state of emergency. See Annex 6 for additional details.

clones. Payouts would be disbursed based on parametric triggers, such as the magnitude of an earthquake or the intensity of a tropical cyclone. This type of insurance is transparent and allows for fast claims settlement (usually within 2 to 4 weeks).

A "bottom-up" disaster risk financing approach should be considered. The GoI should first secure financing for recurrent events (bottom risk layer) through risk retention (reserves and/or contingent credit) and then move up by increasing its level of financial resilience through disaster risk transfer instruments.

Although the national budget does not explicitly prohibit the purchase of insurance, there is currently no specific budget item allowing for the payment of insurance premiums. Under the current budget law, BNPB cannot use its annual budget allocation to purchase insurance. It should be allowed under the budget law to use part of its resources to purchase insurance. In Mexico, for example, the budget law authorizes the national disaster fund FON-DEN, through its Trust Fund, to use part of its annual budget allocation for the purchase of financial risk transfer instruments such as insurance and catastrophe bonds. Such transactions are made through the public reinsurance company Agroasemex.

Additional financial capacity could be secured through parametric insurance. The Gol could complement its reserves and/or contingent credit with parametric insurance. Parametric insurance products are insurance contracts that make payments based on the intensity of an event (for example, wind speed, earthquake intensity) rather than the actual loss. Unlike traditional insurance settlements, which require an assessment of individual losses on the ground, parametric insurance relies on an assessment of losses using a predefined formula based on variables that are exogenous to both the individual policyholder and the insurer, but which have a strong correlation to individual losses. Parametric instruments allow for fast claims settlement (usually within 2 to 4 weeks) and are less exposed to moral hazard and adverse selection. However, parametric products are exposed to basis risk, i.e., the possibility that claims payments may not perfectly match individual losses. Careful design of index insurance parameters is important to help reduce basis risk. Key features for parametric insurance coverage are defined in Box 5.3 and Table 5.2. See Annex 7 for a complete description of parametric insurance coverage.

Box 5.3. Parametric insurance coverage-potential key features

Insured party: The National Disaster Reserve Fund.

Coverage: BNPB and Ministry of Finance would identify the post-disaster activities to be financed, including emergency needs, affected low-income households, reconstruction of critical infrastructure and buildings.

Perils covered: Parametric insurance is designed for specific perils such as earthquakes (possibly including tsunami) and tropical cyclones (possibly including storm surge). Localized risks, such as floods and landslides are more difficult to model and thus to cover under parametric triggers.

Triggers and payouts: Payments would be made upon the trigger event conditions, such as magnitude/depth of an earthquake and wind-speed/central pressure of a tropical cyclone. Modeled losses (as estimated by a catastrophe risk model) could be used to better correlate with the actual losses.

Risk zones: Risk zones would be identified in Indonesia for major perils, such as earthquakes. Specific parametric insurance triggers would be designed for each risk zone. They can be covered under a single aggregate coverage (portfolio of risk zones and perils) or for each risk zone separately.

Table 5.2. Summary of various trigger types

	Modeled Loss	1st Generation	2 nd Generation	Parametric Hybrid
Methodology	Model estimated losses directly.	Model probability of certain types of events occurring in a predefined geographic area.	Model probability of exceeding a calculated index score. Index is comprised of weighted measurement stations.	Model probability of exceeding a calculated index score. Index is comprised of weighted simulated measurements.
Required Inputs to trigger	Event intensity (e.g., epicenter location and magnitude, or landfall and central pressure).	Event basic parameters (e.g., epicenter and magnitude, or landfall location and central pressure).	Numerous measurements from a network of recording stations (e.g., ground motion intensity or wind speed).	Event basic parameters (e.g., epicenter location and magnitude, or landfall location and central pressure).
Advantages	Easy to understand, with no basis risk between the original loss estimate and the trigger methodology.	Easy to understand, can be triggered quickly after an event.	Perceived as more closely correlating event intensity parameters to losses than 1st Generation.	Fast trigger with no reporting network required. Can be adapted to simulate other damage metrics such as affected population (e.g., PAGER).
Disadvantages	Requires a post- event remodeling of the losses by a risk modeling firm.	Higher basis risk than other types of triggers.	Basis risk (but less than 1st Generation). Requires reliable, independent reporting network. Potential measurement error/damaged measurement stations.	More basis risk than a straightforw2deled and actual parameter values.

Box 5.4. Mexican Catastrophe Bond MultiCat

In 2009, the Government of Mexico issued a four-tranche cat bond (totaling US\$290 million) with a three-year maturity under the MultiCat Program. The issuer is a Special Purpose Vehicle (SPV) that indirectly provides parametric insurance to FONDEN against earthquake risk in three regions around Mexico City and hurricanes on the Atlantic and Pacific coasts. The cat bond will repay the principal to investors unless an earthquake or hurricane triggers a transfer of the funds to the Mexican government. See Annex 9 for additional details.

The GoI could complement its financial disaster risk transfer strategy by issuing catastrophe bonds against extreme losses caused by specific perils. Catastrophe bonds are index-linked securities that secure financial resources on the capital markets, to be disbursed in case of the occurrence of a pre-defined natural disaster. Cat bonds generally cover the highest level of risk and are mainly issued to specific perils with an annual probability of occurrence of 2 percent or less (that is, a return period of 50 years or more). Mexico issued cat bonds in 2006 and in 2009. The 2009 MultiCat program is described in Box 5.4 and Annex 9.

An indicative national disaster risk financing **strategy is proposed below.** The fiscal disaster risk profile described in Chapter 2 and the abovementioned risk layering approached are the basis for the design of a comprehensive national disaster risk financing strategy. It relies on a three-tier risk financing approach: reserves, contingent credit and risk transfer (e.g., parametric insurance). Figure 5.2 illustrates the indicative disaster risk financing strategy.

The annual budget allocation could increase to 0.5 percent of the annual government budget expenditures, or US\$500 million. This annual allocation is estimated to allow the government to cover the recovery costs of recurrent natural disasters, for events with a return period up to 4 years. The Gol has already increased the annual budget allocation to IDR 4 trillion (approx. US\$450 million) in 2011.

A contingent credit line of US\$500 million could be secured to increase the retention capacity of the Gol. This contingent credit line, such as the

World Bank DPL with Cat DDO, would be triggered on average every 4 years, when the annual budget allocation is exhausted. 14 Whilst the Gol could increase the annual budget allocation to US\$1 billion instead of securing a contingent credit line, it may be politically more sustainable to pre-fund losses through the reserve fund that are expected to occur once every 4 years and post-fund larger losses (by repaying any drawn down debt) expected to occur on average every 4 to 20 years. A contingent credit line enables the government to save reinsurance costs without the need to increase the annual budget allocation beyond what would be politically sustainable.

The contingent credit could be used as a bridging facility. The contingent credit can act as bridging funding facility for post-disaster rapid recovery to suit Indonesia's specific budgetary needs. The facility can be set with flexible triggers, to allow GoI to access short-term liquidity (especially when a disaster occurs at the end of budget revision cycle), and to allow GoI to repay the loan once the new fiscal year starts.

A (parametric) disaster insurance coverage of US\$800 million could be purchased to leverage the financial capacity of the Gol. This insurance coverage would protect the government against

¹⁴ The Cat DDO is shown to be at least 40 percent less expensive (in expected net present value) than the average disaster insurance premium for medium risk layers. This analysis is based on the comparison, for a given risk layer, between the average disaster insurance premium and the expected net present value of the cost of the CAT DDO (which depends on the free end fee, the interest rate and the discount rate). See Clarke and Mahul (2011).

major disasters, occurring once every 20 years or less frequently. It would ensure quick access to liquidity to cover the recovery costs faced by the government in the first three months after a disaster.

The national disaster risk financing strategy would ensure that the Government of Indo-

nesia can quickly access up to US\$1.8 billion in case of major natural disasters occurring once every 100 years. If the Gol wants to strengthen (resp. reduce) its level of financial resilience, it could increase (resp. decrease) the insurance coverage accordingly.

Figure 5.2. Indicative disaster risk financing strategy

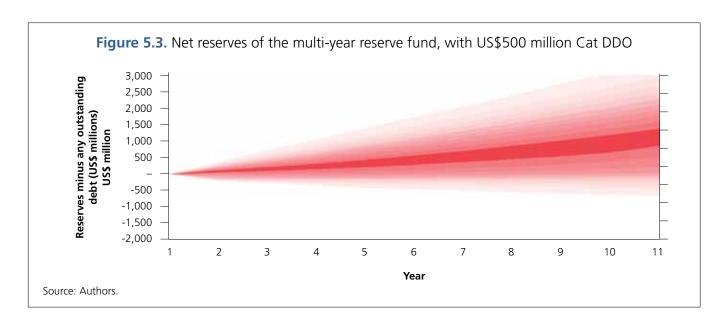
Exhaustion point (US\$ million)	Coverage (US\$ million)	AEL (US\$ million)	Loss on Line	Return Period (years)	Prob. of first loss
1,800	Catastrophe risk insurance 800	16	2%	19	5%
1,000	Contingent Credit 500	66	13%	4	28%
500	National Disaster Fund 500	338	68%	-	100%

Note: AAL: Annual Average Loss; Loss on Line: AAL/Coverage; Probability of first loss: probability that the risk layer is triggered.

Source: Authors.

Contingent credit could also be used by the Gol to build up multi-year reserves quickly at a lower cost. The Gol could establish a multi-year reserve mechanism, where the unused annual budget allocation can accumulate over time. As an illustra-

tion, simulations using a dynamic financial analysis (DFA) model show that a US\$500 million Cat DDO would allow the GoI to more than double the average net reserves of a dedicated disaster reserve fund at end of 10 years. See Figure 5.3 and Table 5.3.



Without Cat DDO	With Cat DDO	Percentage change
391	1,121	187%
19	61	228%
193	1,121	480%
875	2,293	162%

Table 5.3. Net reserves at the end of 10 years, with and without a US\$500 million Cat DDO

Assumptions: WB interest rate = 4.4%; Interest rate on reserves = 3%; discount rate = 5%; post-disaster interest rate = 8%.

Source: Authors.

Establish a National Disaster Reserve Fund as fast-disbursement mechanism for the financing of post-disaster

The post-disaster budget allocation process is currently slow and can generate a liquidity crunch. The Rehabilitation and Reconstruction Fund, with an annual budget allocation of IDR 4 trillion in 2011, is one of the main funding sources for post-disaster recovery and early reconstruction. Recent experience shows however that it can take up to several months to draw down funds from the Rehabilitation and Reconstruction Fund because the disbursements must be approved by Parliament. This can generate delays in post-disaster recovery and reconstruction operations.

Without improving this budget allocation process, the national disaster risk financing strategy would be ineffective. The national disaster risk financing strategy suggested in the previous chapter aims at allowing the GoI to access immediate funding in case of a disaster. However, if this funding takes time to be allocated and executed, it does not serve the ultimate objective to allow for fast implementation of post-disaster recovery and reconstruction operations.

A National Disaster Reserve Fund (NDRF) could be established as a mechanism for the rapid financing of post-disaster operations. A basket of mechanisms and instruments could be developed as part of a NDRF, akin to a financial trust, which would

disburse funds quickly after a disaster to allow for rapid implementation of recovery operations. This Facility could build on the successful example of Mexico, which established the national disaster fund FONDEN. See Box 5.5.

The NDRF could rely on existing disaster funding mechanisms. The NDRF as a disaster risk financing vehicle would establish sufficient transparency and internal controls to ensure coordinated allocation and efficient use of post-disaster funds. Monies allocated under sectoral and disaster contingency budget would be immediately available for disbursement to BNPB, or implementing line agencies during the recovery phase of a disaster, thereby removing the bottleneck encountered while awaiting parliamentary approval. The existing On-Call budget should be part of NDRF, whereas the current restriction (in the GR 22/2008) on disaster contingency funds being only for pre-disaster activities should be removed such that it fully functions like a financial trust.

The NDRF could be established as a public service agency. Several options can be considered for the financial management of the NDRF under the current legal and regulatory framework. Under Law 1/2004 of State's General Treasury, a Badan Layanan Umum (BLU) is a non-profit institution that can be established within a line ministry or government agency with the purpose of providing public goods and/or services. Although the BLU reports to a line ministry or government agency, it is managed independently, similar to a firm. The GOI has established The Federal Government created FONDEN in 1996 as a financial mechanism to provide the Federal agencies and the Mexican states with post-disaster financial resources. The mandate of the FONDEN is to: (i) finance post-disaster emergency assistance (through a revolving fund); and, (ii) provide the 32 Mexican States and the line ministries (e.g., Ministry of Infrastructure, Ministry of Health, Ministry of Education, Ministry of Human Development) with financial resources in case of natural disasters that would exceed their budget capacity. The FONDEN finances the post-disaster recovery and reconstruction of public assets (100 percent of Federal assets and 50 percent of state and municipal assets) and low-income houses. A Trust Fund was especially established to finance the FONDEN program.

The Government of Mexico created FONDEN as a response to the delays faced in the post-disaster financing of emergency and recovery activities. See Annex 8 for further details.

public entities like hospitals, universities, the public R&D agency, and the road management agency as BLUs. An important feature of the BLU is that it is given flexibility to manage its revenue and expenditures as a corporation, without going through the regular government budget appropriation process that has to be approved by the Parliament every time requiring modification. Hence, a BLU could be the financial vehicle that ensures fast disbursement for the financing of post-disaster emergency and recovery operations (such as for housing and livelihood subsidy). However, a requirement to establish a BLU is that the entity must have a regular revenue stream. As an alternative to a BLU structure, other options - such as the creation of a public insurance company - could also be considered.

The NDRF would have a bridging facility and would be responsible for the financing of emergency assistance and post-disaster recovery activities. Prioritization and implementation planning of activities to be financed would be completed by BNPB, local disaster management agencies, and line ministries. The NDRF would be mandated to provide funds for: i) post-disaster emergency expenses managed by BNPB; ii) a compensation scheme for households affected by natural disasters; and, iii) disbursement for post-disaster and recovery to the national and local agencies in case of critical damages caused to infrastructure (e.g., roads, bridges) and

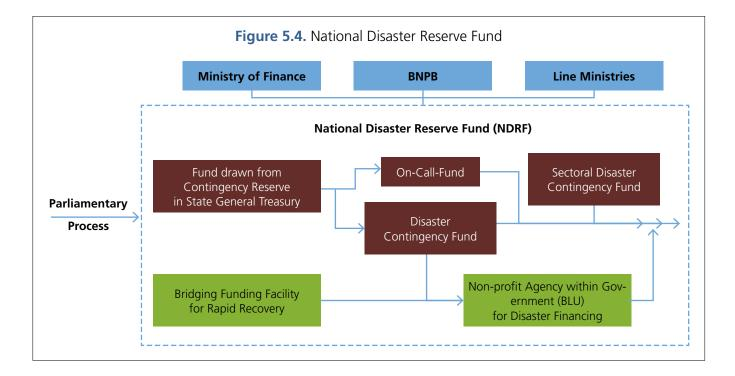
public buildings (e.g., schools, hospitals). A proper fiduciary oversight would be developed. It could draw lessons from the newly established Indonesia Multi Donor Funding Facility for Disaster Recovery (IMDFF-DR).

For long-term reconstruction and recovery needs sectoral and sub-national budget allocations should remain the main source of funding as part of NDRF. As disaster risk management is a shared responsibility between national, sub-national and sectoral authorities, major long-term and multiyear reconstruction and recovery needs should remain within the respective authorities having oversight over the assets and activities impacted by disasters. As part of NDRF, the Government may develop an inter-sectoral reconstruction budget coordination process for rehabilitation of national assets, whilst using regional transfer mechanisms such as DAK, deconcentration and co-administration (Tugas Pembantuan) to assist sub-national governments.

The NDRF would report to both BNPB and the Ministry of Finance. The Ministry of Finance would provide the NDRF with an annual budget allocation approved by the Parliament, to be deposited in a financial entity akin to a Trust and managed by a public entity (BLU). The NDRF would operate according to a detailed Operations Manual (including detailed disbursement and execution procedures)

specifically designed for post-disaster response and recovery operations. In the event of a disaster, BNPB would submit a financial request to the NDRF which, if in compliance with the Operations Manual, would trigger direct payments from the NDRF to the local

agencies in charge of the emergency and/or recovery activities. Parliamentary approval would no longer be needed to access the funds already allocated in the NDRF. Figure 5.4 below depicts a possible institutional framework for the NDRF.



The NDRF would be allowed to build up multiyear reserves. The NDRF would build up reserves from the unspent amount of its annual budget allocations over time in order to increase its retention capacity. A combination of applicable existing public financial management mechanisms such as through establishing BLU, escrow account, and others should be used, while creating a dedicated multi-year funding framework for disaster may be considered.

The NDRF would be allowed to purchase disaster risk transfer instruments in order to leverage its financial capacity in case of a disaster. Government regulation would be required to allow the NDRF to pay disaster insurance premiums out of its annual budget allocation. With this approval, the NDRF through its BLU would be responsible for

designing and implementing a comprehensive risk financing strategy that may include contingent debt agreements, the purchase of indemnity and parametric insurance, and the issuance of catastrophe bonds or alternative risk transfer mechanisms.

The NDRF could be established under the existing legal framework. The existing legal structure, as outlined in Law 24/2007 on Natural Disaster Management, provides a framework for establishing the NDRF. Government Regulation Number 22/2008 could be amended to allow for the formalization of this funding mechanism. Annex 15 provides an analysis of the existing Government regulation and options available to establish the NDRF.

Establish a disaster risk insurance program for public assets

Public assets, such as schools and hospitals, and public infrastructure, such as roads and bridges, can be severely affected by natural disasters and are currently not insured in Indonesia. Given easy access to capital markets, most developed countries self-insure their public assets. In other words, because these countries have access to bond market funding, they bear the full cost of recovery/reconstruction when a disaster strikes. In Indonesia, most public assets and infrastructure are not insured, although some provinces/municipalities have recently insured selected public assets. See Annex 3 for recent developments.

In some middle-income countries, where fiscal resources and access to capital are limited, some governments require by law that public assets have a property insurance coverage against natural disasters. This is the case in Latin American countries such as Costa Rica, Mexico, and Colombia. However, in practice, most public assets remain uninsured or under-insured, partly because the public managers are reluctant to spend part of their limited budget to pay an insurance premium and they often lack basic information to select a cost-effective insurance coverage.

A Disaster Risk Insurance Program for Public Assets could be established in Indonesia to promote disaster insurance of public assets in collaboration with the private insurance industry. This program would aim at offering technical assistance to public entities in the design of their catastrophe insurance coverage of public assets. Standardized terms and conditions for the property insurance policies would be developed in collaboration with the private insurance industry that would assist public managers in identifying their risk exposure and their insurance needs. The program could also structure a national insurance portfolio of public assets to be then placed on the private (re)insurance market. A national approach to insuring pub-

lic assets would allow for economies of scale and diversification benefits, and thus, lower reinsurance premiums.

Promote property catastrophe insurance of private dwellings

The current penetration of catastrophe property insurance is low in Indonesia. Despite the efforts of the specialized reinsurer PT Maipark, less than 5 percent of the properties are currently insured against natural disasters - and most of them are commercial and industrial properties. This low penetration is a direct consequence of the low development of the non-life insurance market in Indonesia.

The Gol may want to promote property catastrophe insurance for private residential dwellings. A developed domestic property catastrophe insurance market would reduce the Gol's implicit contingent exposure to major disasters. To promote market development, the Gol could finance and make available exposure and loss models to private insurers. It could also support information and awareness campaigns.

Turkey provides an interesting example of a homeowner's catastrophe insurance program.

The Turkish Catastrophe Insurance Pool (TCIP) was established in 2000 to overcome problems of market failure in Turkey, namely a lack of local market earthquake capacity. The World Bank provided technical and financial assistance in the design stage of the TCIP to model and rate the earthquake exposure, as well as a contingent loan in the start-up implementation phase to cover claims as part of the risk financing program. A key feature of the coverage is that it is a simple property, earthquake only, policy that is provided at affordable rates. Given the very low voluntary demand by Turkish home-owners for insurance, earthquake insurance was made compulsory for registered houses in urban centers. See Box 5.6 for a short description.

Box 5.6. Turkish Catastrophe Insurance Pool

The Turkish Catastrophe Insurance Pool (TICP) is a public sector insurance company that is managed on sound technical and commercial insurance principles. The TCIP purchases commercial reinsurance and the Government of Turkey acts as a catastrophe reinsurer of last resort for claims arising out of an earthquake with a return period of greater than 300 years.

The TCIP policy is a stand-alone property earthquake policy with a maximum sum insured per policy of US\$65,000, an average premium rate of US\$46, and a 2 percent of sum insured deductible. Premium rates are based on construction type (2 types) and property location (differentiating between 5 earthquake risk zones) and vary from less that 0.05 percent for a concrete reinforced house in a low risk zone to 0.60 percent for a house located in the highest risk zone. Since inception, TCIP has averaged a penetration rate of about 20 percent, or 3 million domestic dwellings. See Annex 11 for further details.

Should the GoI want to establish a private residential catastrophe insurance program, a number of key decisions would need to be made, including whether:

- to form a public-sector catastrophe insurance fund, as in the case of Turkey, or to promote some form of "coinsurance pool" through the involvement of the existing non-life private commercial insurers. The specialized reinsurer PT Maipark could play a central role;
- to make homeowners property insurance compulsory or to market the coverage on a voluntary basis. The Turkish example showed that the demand by homeowners for property insurance was low due to the lack of an insurance culture by Turkish homeowners and it was necessary to make coverage compulsory;
- to bundle property catastrophe insurance with mortgages for homeowners or to keep as stand-alone coverage. Mortgage-linked catastrophe insurance coverage could be made compulsory. An alternative to make coverage compulsory could be to bundle coverage with property taxes;
- to target the product at urban property owners alone or to target all households. In Turkey, earthquake insurance is only compulsory in ur-

- ban areas. In Indonesia much of the rural housing stock is unlikely to meet minimum building standards required by local insurers and their reinsurers; and,
- to involve government in the program through a public-private partnership. This could include the provision of start-up funding (research and development costs). The GoI could also act as a reinsurer of last resort for extreme insured losses, when the financial capacity of the private sector is insufficient.

Alternative disaster microinsurance products designed to protect the livelihoods of affected households could be developed, as part of a comprehensive coverage against natural disasters. In light of the flood microinsurance program piloted by Wahana Tata, similar microinsurance products could be designed to protect households impacted by recurrent natural disasters. Such microinsurance products could be linked to some savings and/or credit mechanisms in order to offer a comprehensive coverage against natural disasters. For example, microinsurance could build on the community empowerment programs such as the PNPM (Program Nasional Pemberdayaan Masyarakat), which already have a large network.

Improved quality of insurance supervision would be required to effectively promote catastrophe risk coverage among private insurers. The quality of insurance supervision in Indonesia should be further improved through the use of a risk-based assessment of insurers' retention capacity and reinsurance strategies based on catastrophe risk modeling and actuarial tools. This would include the development of an actuarial model to further refine the commercial earthquake premium rates and to assess the impact of natural disasters on the insurers' portfolio. A scoring tool to assess the quality and adequacy of the insurers' reinsurance strategies could also be developed.

Establish a Joint Disaster Reserve Fund for Indonesia's Local Governments

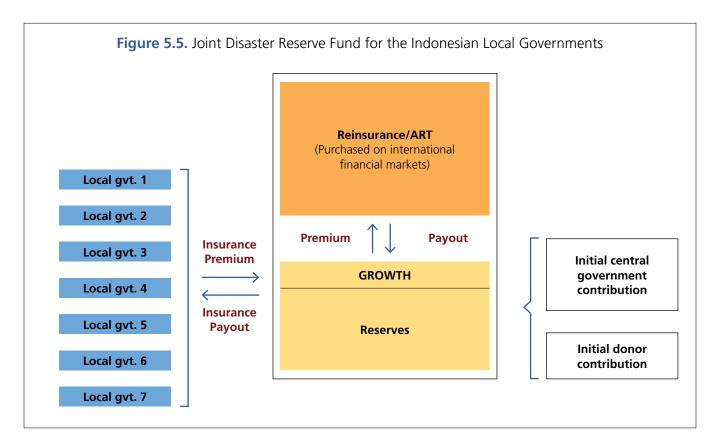
Experience from the last ten years shows that Indonesian local governments (e.g., municipalities or provinces) often lack the financial resources required to respond effectively in the aftermath of natural disasters. Due to their limited size and economic base, many local governments (municipalities or provincial governments) do not have the capacity to set aside the required reserves needed to finance the disaster losses not covered by the Central Government.

The proposed Fund would help Indonesian local governments improve their response capacity at very low cost. Local governments are responsible for a fair share of the cost of natural disasters and they often struggle to mobilize the required financial resources to support emergency and recovery activities. The proposed Fund would act as a reserve facility holding financial reserves to become available in case of an adverse natural event. The joint nature of the Fund means that local governments would have immediate access to significant resources without having to build these reserves over time. At the same time, local governments would have access to significant resources without having to bear the financial (and political) cost of holding these resources. Finally, by pooling their risks, local governments would be able to access the reinsurance market where it is more efficient, thus significantly reducing the cost of securing additional capacity.

The proposed Fund would act as a joint reserve fund for the local governments. Participating local governments would contribute to the Fund based on their own risk profile and desired coverage level. These contributions would be used to maintain a reserve level sufficient to absorb annual payouts to local governments affected by adverse natural events. To manage the potential variability in financial outflows, the Fund would secure additional financial capacity on the international reinsurance and capital markets. See Figure 5.5 for an illustration of the proposed Fund.

The proposed Fund would help Indonesia's local governments access non-earmarked resources quickly in the aftermath of a natural disaster. To ensure transparency and avoid delays, payouts would be processed on a parametric basis. In contrast to traditional indemnity insurance that makes claims payments based on formal confirmation of a loss, parametric instruments disburses funds based on the occurrence of a pre-defined easily verifiable event - without having to wait for an on-site loss assessment. With immediate access to liquidity provincial governments would not be dependent on Central Government transfers to finance emergency and recovery efforts after significant disasters.

The Fund would provide the participating local governments with access to catastrophe risk insurance at the lowest possible cost. Preliminary analysis shows that a joint reserve Fund would allow for the participating local governments to pool their natural disaster risks into one, better-diversified portfolio, thus significantly reducing the cost of reserves. The cost of financial protection is highly dependent on the variability of the risk that is being insured. Since disaster risk among the local governments is not perfectly correlated, the cost of coverage for a pooled portfolio would be less than the sum of coverage on an individual province-wise basis (See Box 5.7).

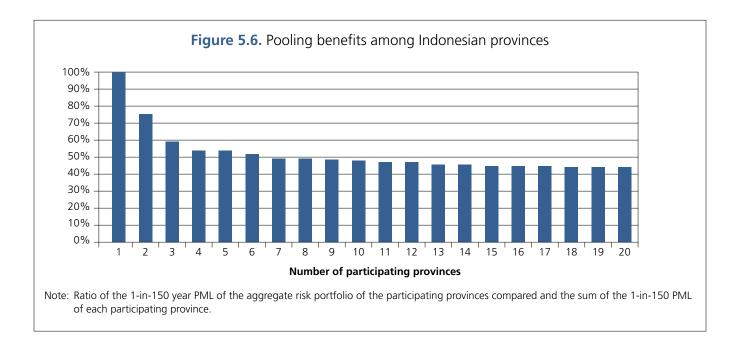


Pooling disaster risks would reduce the cost of join reserves by 50 percent or more. To understand the principles of the proposed Fund one could consider a system through which several local governments would agree to combine their reserve funds into a common pool. If each local government were to build up its own reserves to sustain a potential catastrophic event, the sum of these local reserves would be much larger than the actual needs of the pooled local governments in a given year. Figure 5.6 below shows how the participation of each province affects the level of risk capital needed by the proposed Fund. The relative capital requirements of the fund to sustain a 1-in-150 year catastrophic event is reduced by 50% when seven provinces participate. It can be further reduced by 55% if the fund includes 15 provinces or more.

The NDRF could initially serve as the manager of the proposed joint reserve fund. Since provincial and local governments are autonomous, local government s would join the proposed fund on a voluntary basis. The NDRF would serve as the fund manager.

The Caribbean Catastrophe Risk Insurance Facility offers a successful example of such a pool.

The CCRIF is the result of two years of collaborative work between the Caribbean Common Market and Community (CARICOM) governments, key donor partners, and the World Bank Group. The Facility became operational on June 1, 2007. Since then, the Facility has disbursed more than US\$30 million to the participating Caribbean countries affected by natural disaster to help them finance their immediate post-disaster expenditures. See Box 5.7 for a description of the CCRIF.



Box 5.7. Caribbean Catastrophe Risk Insurance Facility

The CCRIF functions as a mutual insurance company controlled by participating governments. The Facility was initially capitalized by participating countries, with support from donor partners.

CCRIF helps Caribbean countries lower the cost of insurance by pooling risks. Insured countries pay an annual premium commensurate with their own specific risk exposure and receive compensation based on the level of coverage agreed upon in the insurance contract upon the occurrence of a major disaster. A portion of the pooled risk is retained through reserves, which helps to reduce the cost of insurance premiums. The CCRIF transfers the risks it cannot retain by purchasing reinsurance and catastrophe swaps.

Coverage provided by the Facility is "parametric" in nature. Unlike traditional insurance settlements that require an assessment of individual losses on the ground, parametric insurance relies on a payout disbursement contingent on the intensity of an event (e.g., wind speed, ground acceleration). In the case of CCRIF, payouts are proportional to the estimated impact of an event on each country's budget, which is derived from a probabilistic catastrophe risk model developed specifically for the Facility. See Annex 10 for further details.



Annex 1. Exposure to Natural Hazards in Indonesia

Indonesia ranks 12th among the most vulnerable countries to high mortality risk from multiple hazards. The country is situated in one of the most active disaster hot spots, where several types of disasters such as earthquakes, tsunamis, volcanic eruptions, floods, landslides, droughts and forest fires frequently occur. According to a global risk analysis by the World Bank¹⁵, about 40 percent of the population lives at high mortality risk. For a country that has more than 230 million people, this implies that more than 90 million people live at risk.

The high frequency of disasters has an important impact on public expenditures. According to the Government's disaster data¹⁶, between 2001 and 2007 alone, there have been more than 4,000 occurrences of disasters including floods (37 percent), droughts (24 percent), landslides (11 percent), and windstorms (9 percent). As the disasters damage public infrastructure and private homes, mostly uninsured, they create an enormous burden on public expenditure to restore affected facilities.

Hazard Profile

Geologic

Situated in the earthquake belt and Pacific ring-offire, Indonesia is highly vulnerable to earthquakes and volcanic eruptions. The areas most vulnerable to earthquakes are Sumatera, Java, Bali, Nusa Tenggara, Maluku, Sulawesi and Papua. Sumatera alone has suffered from over 15 large earthquakes in the past 100 years. Indonesia also has 129 active volcanoes, 70 of which are classified as dangerous. Between 2001 and 2007, 26 volcanic eruptions were recorded - predominantly in Java. Most recently, in 2010, Mount Merapi erupted, killing 324 and dislocating over 320,000 people. In 1815 the Tambora volcano on the northern coast of Sumbawa, West Nusa Tenggara Province erupted claiming more 92,000 lives and in 1883 the Krakatoa eruption claimed more than 36,000 lives and created tsunamis as far away as South Africa. The islands of Java and Sumatra are also prone to landslides because of their topographic and unstable soil conditions.

Hydrometeorological

Within the past century, floods have been the most frequent disaster for Indonesia. A high rainfall regime in the west and a dry zone in some eastern provinces are subject to recurring floods and droughts. Floods often impact major population centers such as Jakarta (with a population of more than 13 million), Medan (more than 2 million), and Bandung (more than 4 million). The government estimated that the 2007 flood in Jakarta created total damage and losses of more than US\$900 million¹⁷. According to the Ministry of Public Works, the annual flood in the Bengawan Solo Watershed that occurred in 2007 cost the government more than US\$200 million or equal to the total emergency allocation for all disasters for the entire year of 2008¹⁸.

Climate variability and change

Deforestation and prolonged drought intensify the occurrence of forest fires. The wildland fire and smoke-haze episodes in Indonesia during the 1980s and 1990s were the first documented influence of drought impact triggered by the El Niño-Southern

See World Bank, Natural Disaster Hotspots, A Global Risk Analysis (Washington, DC: Disaster Risk Management Series, 2005), Table 1.2

DiBi database (Data and Information on Disaster in Indonesia), National Disaster Management Agency (BNPB). http://dibi.bnpb.go.id/.

Laporan Perkiraan Kerusakan dan Kerugian Pasca Bencana Banjir Awal Februari 2007 di WIlayah Jabodetabek, National Development Planning Agency (BAPPENAS) 2007.

Source: Center for Strategic Assessment of the Ministry of Public Works, April 2009.

Oscillation (ENSO). In East Kalimantan, nearly 3.5 million hectares of forests were affected by drought and fire. Nearly 0.8 million hectares of primary rain forest were burned, though impacts were more widespread in logged-over and secondary forests (mainly in the vicinity of settlement areas). The climate anomaly brought by El Nino also induced a decrease in rainfall impacting food production by an average of 3.06 percent.

Factors of Vulnerability

Population increase and urbanization

As in many other developing countries, economic growth in Indonesia has shown a strong correlation with urbanization, both in the sense of people moving from rural areas to the cities and in terms of the urbanizing of rural settlements. By 2008, at least 50 percent of the population was living in cities, and urban areas were increasing in population at 4.4 percent per year, well beyond national population growth. Currently, more than 110 million people live in or around 60 cities that are predominantly located in the coastal areas, exposing them to common hazards such as earthquakes, flooding and communicable diseases. The high population density and unplanned development in many of the larger cities has also increased the vulnerability of the population in the case of large-scale disasters.

Increased exposure due to poorly enforced zoning and poorly maintained infrastructure

The high rate of urbanization in Indonesia, and limited capacity of urban centers to provide adequate shelters and infrastructure, has led to the emergence of many unplanned settlements. Poor quality and enforcement of land use zoning in turn has led to many hazard prone locations being occupied by settlements, thereby increasing the exposure of the population to disasters. The Ministry of Public Works estimated that a quarter of urban population (or around 25 million people) lives in slums and infor-

mal settlements. The combination of the poor quality settlements and inadequate infrastructure has increased Indonesia's vulnerability, especially when larger scale disaster events occur.

Overall Risk Profile

More frequent events, increased exposure, and lower coping capacity leading to greater impacts

The overall risk profile implies increased exposure and lower coping capacity in coming years. A combination of Indonesia's unique geological setting and the complexity of its population settlements have generally led to increased disaster occurrence with a tendency for significant human impacts (e.g., loss of life and economic disruption). High and increasing population density, coupled with growing unplanned development in high risk zones, continues to increase Indonesia's vulnerability to recurrent and large scale disasters.

Annex 2. Post-Disaster Risk Financing – Indonesia Case Studies

Aceh (2004)

A major tsunami impacted Aceh and other countries located on the coast of the Indian Ocean on December 26, 2004. In Aceh, the waves reached up to six kilometers inland and destroyed 800 kilometers of coastline. By January 2005, about 125,000 people had died and 93,000 had been reported missing.

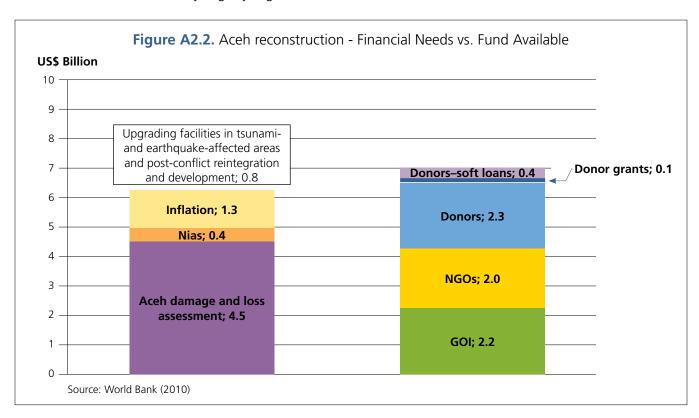
The economic impact of the 2004 earthquake in the region of Aceh was estimated at two percent of national GDP. Losses were concentrated in one region, Aceh, and amounted to US\$4.5 billion, representing half of the provincial GDP.

The direct fiscal impact of the earthquake on the national budget was limited due to the substantial donor pledges for reconstruction. Financial assistance from external donors limited the increase of the government budget deficit to only 1.25 percent of GDP, which was only slightly higher than

the previously planned target of 1 percent of GDP (IMF 2005).

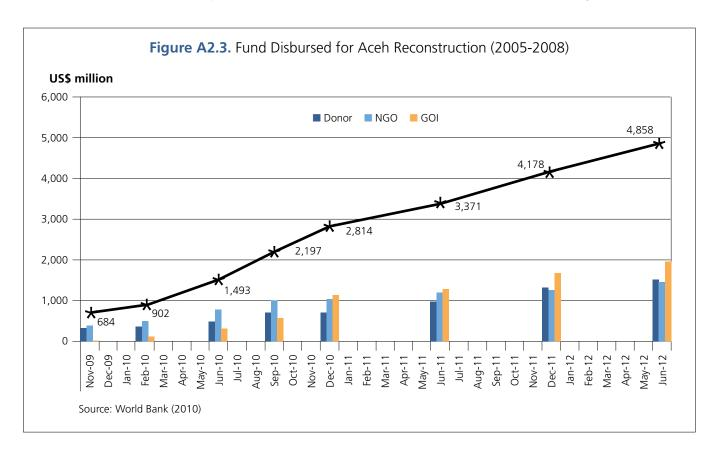
In response to the event, the Gol spent US\$206 million for relief operations and US\$204 million for emergency response operations. The emergency response budget was executed by several public agencies including Ministry of Social Affairs (food and clothing assistance), Ministry of Health, Ministry of Education, Ministry of Public Works (emergency road and bridges repair, shelter), and other ministries such as Home Affairs, Defense, Police Forces, etc.

A total of US\$7.8 billion was pledged by the international community to support reconstruction. Of that total, about US\$6.5 billion (83 percent) was allocated to specific projects. This amount is higher than the estimated cost of damage and losses, which was around US\$4.5 billion, allowing for additional investments using the build back better (BBB) principle. See Figure A2.2.



The Gol disbursement rates for reconstruction were slower compared to the fast disbursement for emergency response. The majority of the budget for tsunami reconstruction was approved in June 2005 and less than 10 percent of the allo-

cated funds (US\$684 million) were executed by December 2005 (one year after the disaster). Disbursement picked up in 2006, particularly in the final months of the year and, by June 2008, almost US\$5 billion were executed. See Figure A2.3.



Yogyakarta and Central Java (2006)

An earthquake with magnitude 5.9 RS occurred Yogyakarta and Central Java on May 27, 2006, resulting in major damage, particularly in the districts of Bantul in Yogyakarta Province and Klaten in Central Java Province. Estimated total damages and losses caused by the earthquake were US\$3.1 billion. About 5,800 people were killed, over 38,000 were injured, and more than 127,000 houses were completely destroyed.

The National Coordinating Board for Disaster Management (BAKORNAS) coordinated the emergency response efforts with cooperation from Ministry of People's Welfare, Ministry of Social Affairs, the mili-

tary, local governments, and various regional Bakornas. ¹⁹ Regional Bakornas received a budget of around US\$7.5 million for emergency response efforts.

District authorities were responsible for the distribution of in-kind support from the Central Government. Such support included 10 kilograms of rice per person, US\$0.3 per person per day, a one-time grant of US\$10 per person for clothing, and another US\$10 for kitchen equipment per household. In addition, the Central Government provided full living expenses for three months to over 820,000 people whose homes were severely damaged. For houses that suffered only minor damages, a one month allowance was provided.

¹⁹ The national disaster management agency BNPB was not established yet.

The cost of emergency operations for Yogyakarta earthquake through Bakornas' budget totaled US\$21.5 million, out of which about UD\$18 million was financed through the central budget and US\$3.5 million from international assistance. See Table A2.1 for a full breakdown.

Table A2.1. Distribution of Funds for Emergency Operations after Yogyakarta's earthquake

Bakornas' Emergency Relief Budget	USD million
Living Allowances	14.85
Health	1.50
Public Works	1.00
Personnel	0.51
Total	17.86

Source: Bakornas (2007)

Recovery and reconstruction operations from the Central Government totaled US\$610 million for two fiscal years (2006-2007), out of which US\$540 million was used for housing reconstruction. In addition to these Central Government funds, the sub-national governments (provincial and local) contributed US\$140 million. Contributions from international and national donors were estimated at US\$107 million, that is, only 11 percent of total public financing for reconstruction. Insured losses were anecdotal. In total, less than 30 percent of the post-disaster damage was covered by public financing.

Bengawan Solo Flood (2007)

After heavy rains in December 2007, floods affected several districts in Central and East Java. According to official figures from BAKORNAS, 109 people were reported dead and 1,793 houses were heavily damaged. The damage and losses were estimated at about US\$173.1 million.

Local governments in the affected districts responded immediately to the disaster. The following activities were carried out: i) evacuation of survivors and victims of the flood; ii) organization and preparation

of temporary shelters and their infrastructure (common kitchen, water and sanitation facilities, etc); iii) emergency repair of the damaged facilities; iv) in-kind assistance to victims (food, clothing); and, iv) cash grants of US\$215 for families had a family member die during the flood.

The central and provincial governments provided funding and equipment and the total amount spent during the emergency phase was US\$3.1 million. The Central Government provided the biggest contribution, with US\$2.1 million, which was distributed to five districts and two provinces. The five local governments contributed up to US\$0.49 million, and US\$0.27 million were received from other sources, such as private donations.

The Ministry of Public Works, as the sectoral agency responsible for the management of Bengawan Solo river basin, led the reconstruction and rehabilitation operations financed by its sectoral budget. This effort was complemented by the Ministry of Forestry efforts in critical forest areas.

The reconstruction of public infrastructure and private dwellings was under the responsibility of the local governments. At least two local governments, Karang Anyar and Wonogiri, allocated funds from their local budget to provide cash grants to repair the damaged houses. For example, the amount allocated in Wonogiri was US\$400 per house with an additional US\$200 provided in the case of heavily damaged houses.

The local governments of Wonogiri and Karang Anyar spent US\$0.0584 million for and US\$0.318 million for the post-disaster operations, respectively. These two most affected local governments received a reconstruction grant from the disaster response budget of the Central Government to rebuild their public infrastructure in fiscal year 2008, including US\$3.075 million for Karang Anyar and US\$2.621 million for Wonogiri. Unfortunately, there is no information on how much was spent for reconstruction from the local budget.

Table A2.2. Timeline of Fund for Housing Reconstruction, The case of three recent large disasters

		Post Disaster Housing Reconstruction by Gol					
Disaster Event	Date	Source of Fund	Date of Budget Appropriation	% of Housing Recon Needs*	Time lag until meeting recon fund needs are met		
Yogyakarta Earthquake	May 27,2006	IBRD Loan Realloca- tion	13 July 2006	2.5			
		Disaster Fund (999 Budget Code)	Phase 1: October 2006	42.5	11 months		
			Phase 2: April 2007	42.5	_		
		MDF/JRF	June 2007	10			
West Java Earthquake	Sept. 2,2009	Disaster Fund (999 Budget Code)	Phase 1: December 2009 Phase 2: Aug-Sept 2010	30 60	11-12 months		
West Suma- tra Earth- quake	Sept. 30, 2009	Disaster Fund (999 Budget Code)	Phase 1: December 2009 Phase 2: Aug-Sep 2010	4 67	> 11 months		

Source: BNPB, Technical team for Yogyakarta and Central Java Reconstruction.

Timeliness of post-disaster response

Funds for emergency relief operations are generally available in a relatively timely manner. Relief activities are mostly executed by local governments and financed through contingency budgets. The BNPB provides coordination and financial support from its "on call" budget. For larger disaster events, many line ministries, such as Health, Education, Public Works, and Social Affairs, are involved in relief operations. These activities are financed through the emergency/"on call" budget lines allocated to the ministry budgets.

Subsequent to the relief phase, the Ministry of Social Affairs provides a living cost grant (Jadup-Jatah Hidup) to the displaced persons and receives an annual budget allocation for the grants. If the funds are inadequate, the Ministry can request replenishment through the bi-annual budget revision process.

The distribution of the living cost grant to the beneficiaries is often delayed. For example, after the Aceh Tsunami in December 2004, the living grant allocation for March 2005 was only received by beneficiaries between May and June 2005²⁰. After the Yogyakarta earthquake in May 2006, funds were distributed between June and August 2006²¹.

Timeliness of fund availability for rehabilitation and reconstruction activities is more problematic. In the case of three recent disaster events, the time required to distribute the full allocations for housing reconstruction took approximately 11 months. The indicated timeline is summarized in the table below.

In the case of Yogyakarta earthquake, which occurred May 26, 2006, the government was able to include the required funds in the mid-year budget revision. Therefore, by October 2006, US\$270 million of the government allocation was appropriated and funds were distributed to beneficiaries between October and December. The remaining 50 percent of the government allocation was appropriated in April 2007, 11 months after disaster.

^{**} Percentage is based on reconstruction plan

²⁰ Source: BPK Audit Report

²¹ Source: Various Media Reports

In the case of West Java earthquake of September 2, 2009, 30 percent of the required funds, approximately \$50 million, were appropriated in December 2009. The second tranche of funds was appropriated in August-September 2010, roughly one full year after disaster.

The West Sumatra earthquake occurred on September 30, 2009 and experienced similar delays to

fully disburse as the West Java earthquake. The first tranche was appropriated in December 2009; however only US\$31 million was appropriated, which was enough to cover about 4 percent of housing reconstruction needs. The second tranche was appropriated in August 2010, approximately 11 months after disaster.

Annex 3. Property Catastrophe Insurance in Indonesia

Insurance for catastrophic events is usually included as an add-on product in the insurance policy. For example, it can be included under individual or industrial property insurance for all risks or for fire coverage with extended risks (where extended risks can include earthquake, volcano eruptions, floods, landslides, etc).

In the case of earthquake coverage, a system of compulsory cession of earthquake risks to specialist earthquake insurer PT Maipark is in place. The Ministry of Finance (MoF) established a compulsory earthquake pool in 2003 that was replaced by PT Maipark, a company that specializes in writing cat-

astrophic reinsurance (see Box A3.1 for additional details). The premium rates were initially developed by Maipark and approved by the Indonesia General Insurance Association (Asosiasi Asuranci, AAUI). The insurance coverage provided by Maipark includes: earthquakes, volcano eruptions, fire and explosions following an earthquake and/or volcano eruptions, tsunamis, and business disturbances.

As shown in Table A3.1, MAIPARK's gross premium growth between 2004 and 2008 was on average 21 percent, while net premium growth between 2007 and 2008 was around 4 percent.

Table A3.1. MAIPARK Gross and Net Premiums and Claims (2004-2008)

Year	Gross Premium (US \$ million)	Gross Claim (US \$ million)	Claim Ratio (%)	Net Premium (US \$ million)	Net Claim (US \$ million)	Claim Ratio (%)
2004	3.34	_	_	0.01	0.02	221
2005	4.83	0.86	18	-	-	_
2006	6.04	2.07	34	_	_	-
2007	7.15	2.53	35	3.81	0.28	7
2008	8.23	0.77	9	4.51	0.42	9

Source: MoF Annual Report, 2008.

Under current regulation, insurance companies are required to issue separate earthquake policies and are not permitted to coinsure them. They are also required to cede a specific portion of the earthquake risk to Maipark at agreed rates. The deductible is set at 2.5 percent of the sum insured. Domestic insures are re-

quired to cede five percent of the Total Sum Insured (TSI) up to a maximum amount of US\$2.5 million per insurance risk in West Java, Jakarta and Banten province (Zone 5), or 25 percent of TSI to a maximum of US\$2.5 million per insurance risk in other areas. Premium rates can be found in Table A3.2 below.

Table A3.2. MAIPARK's Insurance Premium Tariff (Zones I-V)

Commercial and Industrial (Non Dwelling House)							
Construction Class		Zone I	Zone II	Zone III	Zone IV	Zone V	
Steel, Wood and RC Frame	≤ 9 Stories	0.90	0.95	1.25	1.50	1.90	
	> 9 Stories	1.35	1.45	1.55	1.60	2.00	
Others		1.00	1.10	1.55	3.00	4.70	
	Dwelling House – occupation code 2976						
Construction Class		Zone I	Zone II	Zone III	Zone IV	Zone V	
Steel, Wood and RC Frame		0.85	0.95	1.15	1.35	1.60	
Others		0.90	1.00	1.55	2.75	4.50	

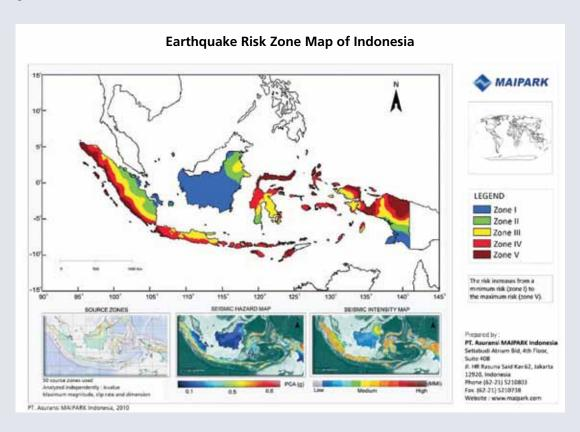
Note: Rates are per mill (tenth of a percent) of TSI, with a 2.5% deductible.

Box A3.1. Maipark Background

Maipark was founded in 2003 to take over the functions of Pool Reasuransi Gempa Bumi Indonesia (Indonesia Earthquake Reinsurance Pool). Shareholding participants in the company are non-life insurance and reinsurance companies operating in Indonesia.

Maipark's primary mission, as established by the Ministry of Finance, is to develop a national database on catastrophe insurance in order to provide affordable insurance premiums in line with the government regulation 73/1992, which stipulates business conduct and adequacy of premium practices. In order to establish premium prices, it has divided the country into five earthquake zones, with the highest premiums being charged in the most dangerous zone (Zone 5). Furthermore, it is currently developing a comprehensive earthquake hazard map through a research and development project to identify all geological hazards in the country.

In addition, Maipark acts as a national capacity coordinator for earthquake insurance, with the objective of managing and coordinating earthquake risks. Coverage provided by the insurance company includes earthquakes, volcano eruptions, fire and explosions following an earthquake and/or volcano eruptions, tsunamis, and business disturbances. Property coverage currently provided includes: dwelling houses, home offices, office buildings, malls, factories, communication towers, schools, etc.



Annex 4. Insurance of Public Assets in Indonesia

The Central Government does not currently insure public assets against natural disaster risks and the majority of provincial and local governments also self insure their critical assets. In recent years, there has been some progress among local governments to buy insurance coverage for their public assets against natural disasters

PT Asuransi Bangun Askrida

PT Asuransi Bangun Askrida was established by the government as a state-owned company in 1989 to provide insurance coverage for government buildings and property. Askrida was initially owned by the Regional Development Bank (Bank Pembangunan Daerah), although in 1996 the shareholding was extended to all local provincial governments. Askrida now offers indemnity insurance products for fire, motor vehicle, engineering, personal accident, fraud, marine, surety bond and counter identity.

Given the lengthy insurance premium budget processes, Askrida has proposed to some local governments that they include a catastrophe property insurance protection plan within their budgets. Given the complexity and difficulty in monitoring a nationwide program, Askrida has only approached local governments for regional/provincial schemes. However, Askrida would support a national plan to finance insurance premium payments, at the local level, through the national budget. Through this approach, payouts would be allocated to local governments that would distribute them to the community. Two examples of local governments insuring assets include West Sumatra Province Pandang, and Yogyakarta.

West Sumatra Province, Padang

In 2007, the West Sumatra Province government insured local assets—fire risk only—with PT Asuransi Bangum Askrida insurance. Since 2008, the cover-

age was extended to earthquake risks. This insurance coverage covers 42 local government buildings, four hospitals, 73 local government official and guest houses. Insurance premiums were 1.25 per mill (based on Maipark's tariff).

The insurance premium allocation is paid from the provincial government budget. The first insurance premium payment was for 42 local government buildings, and the second payment was for local government official's houses and guest houses. The total insurance premium of about US\$20,000 is budgeted in the local provincial budget as "expenditure for insurance of local government assets". The first claim experience was after the earthquake of September 2009 and was settled in May 2010 (that is, seven months after earthquake) for an amount of US\$2 million. The final claim settlement is still pending.

The Padang municipal government has also insured some of their local government assets. However, the policy was not yet effective when the earthquake took place in 2009. In fiscal year 2010, additional assets were insured among Padang municipal governments, including Puskesmas, a local government-owned small clinic, and some schools.

Yogyakarta

Yogyakarta is one of many regions in Indonesia which is highly exposed to earthquakes, volcanic eruptions, tsunamis, tornados and landslides. Since 2003, the municipality of Yogyakarta has insured its public assets. These assets include government buildings, schools, hospitals, traditional market places and motor vehicle. The aggregate insurance premium is estimated at US\$90,000 in 2010 and US\$20,000 million in 2011. The premium in 2011 decreased due to a smaller budget capacity of the municipality of Yogyakarta. The average premium rate is 5 percent of the sum insured. The insurance scheme is opened to all insurance companies and

contract is given based on bidding process. The insurance companies Bumid, Sinar Mas and Ramayana are the main insurers of the city of Yogyakarta.

On May 27, 2006, an earthquake of magnitude of 6.2 hit Yogyakarta and some areas in Central Java

province. Losses and damages caused by this earthquake were around US\$3.12 billion, affecting mostly private houses (Table A4.1.). After the earthquake, the City received a payout of US\$340,000, that is, 14 times higher than the annual premium that year.

Table A4.1. Yogyakarta Earthquake Disaster Damage and Losses, 2006

Sector	Damage (Us\$ million)	Losses (Us\$ million)	Total (Us\$ million)
Housing	1,390	140	1,530
Social	390	10	4,00
Economic productive	430	670	1,100
Infrastructure	40	20	60
Cross-sectoral	20	10	30
Total	2,270	850	3,120

Source: mof (2008)

However, the vast majority of the buildings affected had no insurance protection. As a result, most of the damage and losses were borne by the local government and the households, with some help from the Central Government and the donor community. Financial assistance from the Central Government was received about 5 months after the disaster, delaying recovery and reconstruction efforts.

Going forward, the City plans to set up compulsory property catastrophe insurance for dwelling houses. Insurance premium would be bundled with the PBB payment.

Annex 5. Disaster Risk Financing and Insurance Framework

To help countries reduce their (over-)reliance on post disaster external assistance, the World Bank has promoted a disaster risk financing and insurance framework, which is partly based on corporate risk management principles but also considers economic and social factors such as the government's fiscal profile and the living conditions of the poor (Gurenko and Lester 2003, Cummins and Mahul 2009).

This risk management approach relies on the identification and assessment of the (implicit and explicit) contingent liability of the government in the event of natural disasters and on the financing of this contingent liability, possibly using market-based financial instruments. By ensuring that sufficient liquidity exists immediately following a disaster, modern funding approaches can help speed recovery, ensure that scarce government funds are well used, and reduce the risk-enhancing effects of moral hazard.

With sufficient liquidity following a disaster, the government can immediately focus on early recovery and not be distracted by having to close short-term funding gaps. At the same time, authorities can jumpstart reconstruction, particularly of key public infrastructure (including bridges, hospitals, and schools). Finally, catastrophe risk management can assist countries in the optimal allocation of risk in the economy, which may result in higher economic growth, better risk reduction, and more effective poverty alleviation.

The sovereign catastrophe risk financing framework is part of a broader disaster risk management framework promoted by the World Bank, which also includes: i) risk assessment; ii) emergency preparedness; iii) risk reduction; and, iv) institutional capacity building. Catastrophe risk financing complements other disaster risk management activities and protects against extreme events that cannot be efficiently mitigated. It can also provide incentives for prevention and preparedness activities and allow

rapid response once a disaster occurs. The World Bank country catastrophe risk financing framework is based on three pillars:

- Assessment of the government's contingent liability. The first step in understanding the government's contingent liability is to develop precise risk models that accurately reflect the country's risk exposure to natural hazards and the losses associated with various events. Second, a dialogue must take place regarding the roles and responsibilities of the government and individuals in the aftermath of a catastrophic event. The contingent liability of the government due to natural disasters is often implicit, as the law usually does not clearly define the financial responsibility of the government when a disaster hits the country. The government thus acts as a (re)insurer of last resort, without knowing precisely its catastrophe risk exposure. By understanding the full exposure and the extent of public intervention in recovery efforts, it is possible to ascertain the contingent liability carried by the government.
- Promotion of commercial property catastrophe insurance. The government can reduce its contingent liability by encouraging private competitive insurance solutions for the transfer of privately-owned risks, including property insurance and agricultural insurance. This can be done by creating an enabling environment that allows private insurers and reinsurers to offer competitive products and, possibly, through the establishment of catastrophe insurance programs based on public-private partnerships, including catastrophe insurance pools. This allows the government to reduce its contingent liability in the case of a natural disaster. The government can thus concentrate its financial support on the poor and disadvantaged.
- Sovereign financial protection against natural disasters. The government can manage its re-

maining contingent liability arising from natural disasters by promoting the insurance of public assets and by protecting its budget against external shocks through sovereign risk financing solutions, including reserves, contingent credit and insurance.

Source of Financing Post-Disaster

Governments have access to various sources of financing following a disaster. These sources can be categorized as ex-post and ex-ante financing instruments. Ex-post instruments are sources that do not require advance planning. This includes budget reallocation, domestic credit, external credit, tax increase, and donor assistance. Ex-ante risk financing instruments require pro-active advance plan-

ning and include reserves or calamity funds, budget contingencies, contingent debt facility and risk transfer mechanisms. Risk transfer instruments are instruments through which risk is ceded to a third party, such as traditional insurance and reinsurance, parametric insurance (where insurance payouts are triggered by pre-defined parameters such as wind speed of a hurricane) and Alternative Risk Transfer (ART) instruments such as catastrophe (CAT) bonds.

The analysis of the fiscal management of natural disasters in Indonesia has identified possible post-disaster resource gaps. This time-sensitive analysis supports the design of a cost-effective disaster risk financing strategy, as different financial instruments are available at different periods after a disaster (Figure A5.1).

Short term Medium term Long term (1-3 months) (3 to 9 months) (over 9 months) **Ex-post financing Contingency Budget** Donor assistance (relief) **Budget reallocation** Domestic credit External credit Donor assistance (reconstr.) Tax increase **Ex-ante financing** Reserve fund

Figure A5.1. Availability of Financial Instruments Over Time

Source: Ghesquiere and Mahul (2007)

Traditional insurance

Contingent debt

Parametric insurance

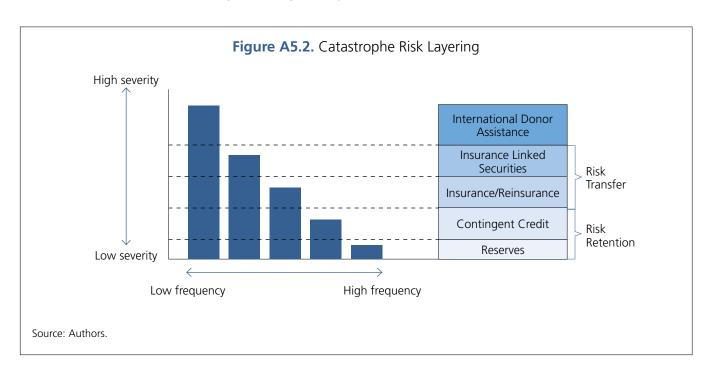
Among the ex post (post-disaster) financing tools, contingency budget is the first to be immediately available after a disaster. Other ex-post financing tools usually take more time to mobilize and are mainly available for the reconstruction phase. These include emergency recovery loans and post-disaster

reconstruction loans from international financial institutions, such as the World Bank.

Ex ante financing instruments can provide immediate liquidity after a natural disaster. These instruments are designed and implemented before a disaster oc-

curs. These instruments include national disaster reserve funds, contingent credit and insurance. Small but recurrent losses can be retained through reserves and/or contingent credit. More severe but less frequent events, occurring for example once every 7 years or more, can be transferred to the insurance or capital markets. Finally, international post-disaster donor assistance plays a role after the occurrence of an extreme natural disaster.

Catastrophe risk layering can be used to design a risk financing strategy (see Figure A5.2). Budget contingencies together with reserves are the cheapest source of ex-ante risk financing and will generally be used to cover the recurrent losses. Other sources of financing such as contingent credit, emergency loans and possibly insurance should enter into play only once reserves and budget contingencies are exhausted or cannot be accessed fast enough. A "bottom-up" approach is recommended: the government first secures funds for recurrent disaster events and then increases its post-disaster financial capacity to finance less frequent but more severe events. The level of fiscal resilience to natural disasters, which drives the optimal financial strategies against natural disasters, is a decision to be taken by the government based on economic and social considerations.



A comparative analysis of the ex ante risk financing and risk transfer instruments is provided in Table A5.1.

Table A5.1. Contingent financing instruments for natural disaster.

Product	Benefits	Costs/Risks/Constraints	
	Risk Transfer		
Indemnity CAT (Re)Insurance	No basis risk	Works better in mature markets with solid local delivery systems and insurance regulatory framework	
	Less technical work/investments involved in product design (follow the fortune approach)	Market focused on asset based approach (concepts of interest for sovereigns like emergency relief, low	
	Technology transfer expertise from international markets being replicated worldwide for decades	income housing, safety nets are considered usually non insurable)	
	Less restriction of geography/peril for a specific contract	Difficult to create investor confidence on potential moral hazard when sovereign risk is involved	
	Liability is transferred from gov't balance sheet to financial markets	Up front premium	
		One year protection is the norm	
		Counterparty credit risk	
		Settlement of claims can take a long time	
Parametric (Re)	No moral hazard, and more transparent for	Basis risk	
Insurance	risk-assuming counterparty	Extensive and high-quality data sets are required	
	Rapid disbursement of funds	to model the hazard and quantify probability of a loss to the contract	
	Multi-annual protection may be feasible ²²		
	Less insurance market infrastructure required (e.g. claims verification)	High up-front costs (including cost of product development and premium)	
		Counterparty credit risk	
CAT Bonds	Limited credit risk. Vehicle is fully collateralized, but collateral is invested introducing some credit risk. ²³	Basis risk for parametric and modeled loss CAT bond triggers	
	Access to a broader source of funding (Capital	High up-front costs	
	Markets + Insurance) No moral hazard (depending on trigger type –	Investors' appetite for only very low probability events (rarely below 1 in 75 year triggering events)	
	indemnity trigger cat bonds still present moral hazard)	Limited geography/perils by transaction	
	Multi-annual protection (lock pricing for a period of 3 years usually)	Historically has traded above CAT Reinsurance for similar risk layer	
	Variety in options for triggers (indemnity, modeled loss, parametric and industry-loss linked products are possible)	It is regulated as an investment security (not insurance) and therefore the legal framework can be complicated for sovereigns	
	Parametric and modeled loss triggers can disburse rapidly	,	
	Liability is transferred from gov't balance sheet to financial markets		

²² Parametric insurance is a relatively new concept, demonstrated for example by the Caribbean Catastrophe Risk Insurance Facility (CCRIF) established in 2007. These covers are more bespoke, and counterparties may be open to multi-year contracts such as that seen between Swiss Re and the Dominican Republic. The CCRIF paid out within 2 weeks of the devastating earthquake that hit Haiti in 2010.

²³ The Total Return Swap structure, and permitted asset rules for collateral investment, in widespread use prior to the financial crisis exposed a number of bonds to credit issues during the crisis (largely due to the collapse of Lehman brothers). Since then, rules on permitted investments have tightened considerably and the current trend is to invest all proceeds in US Treasury Money Market funds.

²⁴ ILWs trade for US perils, European windstorm and to a lesser extent Japanese earthquake. Third party industry loss providers recognized and accepted by the market include US Property Claims Services (PCS) and European companies (PERILS AG, Swiss Re Sigma, Munich NatCat services) funds.

Annex 6. World Bank Development Policy Loan with Catastrophe **Draw Down Option**

The Development Policy Loan with Cat DDO is a contingent credit line that provides immediate liguidity to IBRD member countries in the aftermath of a natural disaster. It is part of a broad spectrum of World Bank Group disaster risk financing instruments available to assist borrowers in planning efficient responses to catastrophic events.

The Cat DDO helps develop a country's capacity to manage the risk of natural disasters and should be part of a broader preventive disaster risk management strategy. The Cat DDO complements existing market-based disaster risk financing instruments such as insurance, catastrophe bonds, reserve funds, etc.

In order to gain access to financing, the borrower must implement a disaster risk management program, which the Bank will monitor on a periodic basis.

Key Features

The Cat DDO offers a source of immediate liquidity that can serve as bridge financing while other sources (e.g. concessional funding, bilateral aid or reconstruction loans) are being mobilized after a natural disaster. The Cat DDO ensures that the government will have immediate access to bridge financing following a disaster, which is when a government's post-disaster liquidity constraints are highest.

Borrowers have access to financing in amounts up to US\$500 million or 0.25 percent of GDP (whichever is less). The Cat DDO has a "soft" trigger, as opposed to "parametric" trigger, which means that funds become available for disbursement upon the occurrence of a natural disaster resulting in the declaration of a state of emergency.

The Cat DDO has a revolving feature; amounts repaid during the drawdown period are available for subsequent withdrawal. The three-year drawdown period may be renewed up to four times, for a total maximum period of 15 years.

Pricing Considerations

The Cat DDO carries a LIBOR-based interest rate that is charged on disbursed and outstanding amounts. The interest rate will be the prevailing rate for IBRD loans at time of drawdown. A front-end fee of 0.50 percent on the approved loan amount and a renewal fee of 0.25 percent also applies.

The Cat DDO provides an affordable source of contingent credit for governments to finance recurrent losses caused by natural disasters. The expected net present value of the cost of the Cat DDO is estimated to be at least 30 percent lower than the cost of insurance for medium risk layers (that is, a disaster occurring once every three years). This cost saving can be even higher when the country's opportunity cost of capital is greater.

Major Terms and Conditions of the Catastrophe Risk Deferred Drawdown Options

Purpose	To enhance/develop the capacity of the borrowers to manage catastrophe risk.
	To provide immediate liquidity to fill the budget gap after a natural disaster.
	To safeguard on-going development programs.
Eligibility	All IBRD-eligible borrowers (upon meeting pre-approval criteria).
Pre-approval	Appropriate macroeconomic policy framework.
Criteria	The preparation of existence of a disaster risk management program.
Loan Currency	EUR, JPY and USD
Drawdown	Up to the full amount is available for disbursement at any time within three years from loan signing. Drawdown period may be renewed up to a maximum of four extensions.
Repayment Terms	Must be determined upon commitment and may be modified upon drawdown within prevailing maturity policy limits.
Lending Rate	Like regular IBRD loans, the lending rate consists of a variable base rate plus a spread. The lending rate is reset semi-annually, on each interest payment date, and applies to interest periods beginning on those dates. The base rate is the value of the 6-Month LIBOR at the start of an interest period for most currencies, or a recognized commercial bank floating rate reference for others.
Lending Rate	The prevailing spread, either fixed or variable, for regular IBRD loans at the time of each drawdown.
Spread	1. Fixed for the life of the loan: Consists of IBRD's projected fund cost margin relative to LIBOR, plus IBRD's contractural spread of 0.50%, a risk premium, a maturity premium for loans with average maturities greater than 12 years, and a basis swap adjustment for non-USD loans.
	2. Variables set semi-annually: Consists of IBRD's average cost margin on related funding relative to LIBOR plus IBRD's contractural spread of 0.50% and a maturity premium for loans with average maturity greater than 12 years. The variable is recalculated on January 1 and July 1 of each year.
	The calculation of the average maturity of DDOs begins at loan effectiveness for the determination of the applicable maturity premium, but a withdrawal for the remaining components of the spread.
Front-End Fee	0.50% of the loan amount is due within 60 days of the effectiveness date; may be financed out of loan proceeds.
Renewal Fee	0.25% of the undisbursed balance.
Currency Conversions, Interest rate Conversions, Caps, Collars, Payment Dates, Conversion Fees, Prepayments	Same as regular IBRD loans.
Other Features	Country Limit: Maximum size of 0.25% of GDP or the equivalent of US\$500 million, whichever is smaller. Limits for small states are considered on a case-by-case basis.
	Revolving Features: Amounts repaid by the borrower are available for drawdown, provided that the closing date has not expired.

Annex 7. Parametric Insurance – Basic Concepts

Parametric insurance has been developed over the past several years as a solution to the long delays incurred for claims payments in the aftermath of a major natural disaster and costly loss adjustment processes. Instead of indemnifying a specific loss that is measured ex-post by adjustors on the ground, a payout is made based on an ex-ante agreement of the estimated loss caused by a specific size and type of event. This ax-ante approach allows the insured to receive a claim payment within a matter of days, enabling recovery from the event to proceed more quickly.

The design of parametric insurance product is based on the following features:

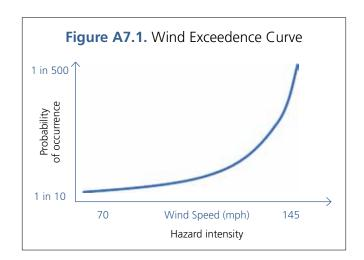
- Hazard Index. The hazard covered generally earthquakes and hurricanes, but increasingly floods and droughts – is modeled for probability of occurrence and likely amount of loss at different event intensities.
- Payout Curve. Specific attachment and exhaustion points are established to define the minimum size of event covered and the maximum coverage available for an extreme event. Based on the amount of coverage desired, a contract payout curve is created, which defines the size of the payout for particular event intensities.
- **Trigger type.** The mechanism by which the parametric instrument will pay out is referred to as the "trigger." The most appropriate type of trigger mechanism for a given transaction depends primarily on the issuer's and investor's needs and risk preferences.
- Payout Determination. When a major event occurs, the impact and location are verified by third parties. If it is determined that the hazard is within the terms and conditions of the parametric insurance policy, the payout is determined and paid to the insured party.

Hazard Index

Hazard Modeling

A thorough assessment of the underlying hazard forms the basis of all parametric insurance contracts. Hazard assessment is intended to accurately reflect the hazard history and expected impacts. The character of the hazard (its frequency and intensity) in a specific territory is the primary factor in determining the cost of coverage.

Using robust, stochastic models of tropical storms (hurricane) and earthquake hazards, the frequency (probability) with which the hazard occurs at different levels of intensity is determined. For the hurricane hazard, intensity can be expressed in wind speed, and for earthquakes, ground acceleration can be used. As a result of this analysis, hazard exceedence curves are produced for each location of interest. These curves (see Figure A7.1) depict the relationship between the intensity of the hazard and the probability of that hazard intensity occurring.



Loss Estimation

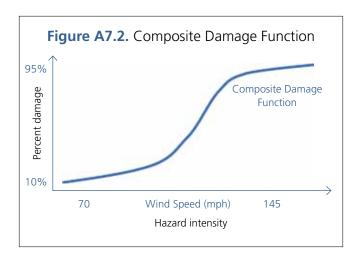
Damage and losses due to hazard impacts increase exponentially as the intensity of the hazard increas-

es; that is, the rate of damage increases more rapidly than does the increase in the intensity of the hazard. A single hazard event can have varying impacts at different locations within a country and hazard intensities should be measured at multiple significant locations in the country for determining the parametric trigger.

To understand the precise impact of an event, hazard intensities and frequencies are taken for several measurement points. These measurement points are pre-selected to correspond to key economic activity areas in the covered area. The hazard values measured at each of these points during a hazard event are combined with a predetermined weighting that reflects the economic loss potential of economic activities surrounding each measurement point. This analysis helps ensure that the parametric hazard trigger reflects the actual impacts experienced across a territory.

Composite Damage Function

The relationship between the intensity of an event and the losses incurred as a result of the event is known as a damage function. Damage functions take into account the resilience of the capital stock in a given area and are specific to various categories of infrastructure and building types in residential and commercial sectors.



Using a set of damage functions appropriate to the territory, in combination with information on the quantity and location of development and infrastructure, a composite damage function (Figure A7.2) can be derived for use with the results of the hazard analysis. These damage functions are based on data derived from insurance claims and by engineering-based damage modeling.

Payout Curve

Attachment and Exhaustion Points

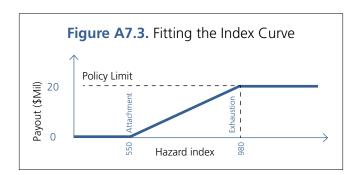
Parametric contracts include attachment and exhaustion points. The attachment point is the hazard index value at which the contract is triggered, and functions like a deductible in a standard insurance policy. Payouts are made on the policy when the hazard index for an event in a covered territory equals or exceeds the attachment point specified in the contract. The policyholder covers all losses for events that generate a hazard index below the attachment point.

As the hazard index increases above the attachment point, the corresponding payout increases up to the *exhaustion point* selected by the participating territory. The exhaustion point is the upper limit of disaster intensity to be covered.

The *policy limit* is the difference between the attachment and exhaustion points (exhaustion – attachment) and is the maximum amount to be paid out under the contract. Payouts for events that have incountry hazard indexes that exceed the exhaustion point will be paid at the policy limit. This limit applies to the full term (one year) of the contract; the total amount paid out under the contract during the one-year period will not exceed the policy limit, whether that limit is reached due to payout from one large event or multiple smaller events that each trigger payments under the contract.

Selection of Attachment and Exhaustion Points

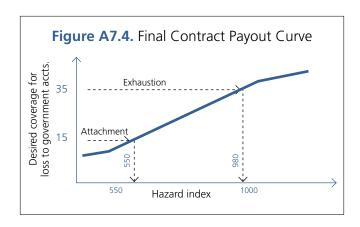
When developing a parametric contract, a policy-holder will identify a level of financial impact on the government budget, beyond which it would want to receive an immediate cash injection. This value is an appropriate starting point for identifying an attachment point for the contract. Once an attachment point has been selected, the exhaustion point can be set based on the cost of the contract and the maximum amount that the country is interested in paying for the catastrophe coverage. The frequency with which the hazard index exceeds the attachment point and the range between attachment and exhaustion point are primary determinants of the premium cost.



Based on an index curve derived, it is possible to identify the hazard index value that corresponds to a specific payout amount. In the example shown in Figure A7.3, a contract attachment point of US\$15 million is selected. Based on the territory's index curve, this corresponds to a hazard index value of 550, and an exhaustion point of US\$35 million corresponds to a hazard index of 980 on this same curve. The selection of these two points results in a policy limit of US\$20 million (US\$35 million – US\$15 million).

Final Parametric Payout Curve

An example of a final payout curve for one hazard for a participating territory can be found in Figure A7.4. This curve is defined by the following, which will be explicitly included in the parametric contract:



- equation for calculating the hazard index (including country-specific measurement points and importance factors [weights]);
- equation for the payout curve; and
- the attachment and exhaustion points.

The cost of the final parametric contract is based on a pure premium charge derived directly from the final payout curve, plus an administrative load to cover costs such as reserve development, reinsurance, and administration.

Trigger Mechanism

The mechanism by which a risk financing product (e.g., insurance, catastrophe (cat) bond) will pay out is referred to as the "trigger." The most appropriate type of trigger mechanism for a given transaction depends primarily on the issuer's and investors' needs and risk preferences. Each trigger described below, including: i) modeled loss trigger; ii) first generation parametric trigger; and, iv) hybrid parametric trigger, has a different level of basis risk. Basis risk is the risk that the payments received from the policyholder do not correlate well with the actual losses.

Modeled Loss Trigger

A modeled loss trigger is based upon predicted losses to the underlying exposure database. Structuring such a transaction is relatively straightforward because the trigger amount and layer size are set directly to the levels of protection desired, such as US\$120 million policy limit coverage with an attachment point equal to a 1-in-20 year event. When an event occurs, the loss to the insurance product is determined by simulating the actual event in its catastrophe model and estimating its financial impact.

Remodeling the event requires the collection of certain event parameters such as epicenter location, depth and magnitude for earthquake, and landfall location, maximum wind speed, central pressure and precipitations for hurricanes. Because this type of information is quickly available after an event, modeled loss triggers can be structured to pay out relatively quickly.

First Generation Parametric Trigger

Known as the "cat-in-a-box" parametric trigger, payment is based on the occurrence of predefined event parameters, such as an earthquake with a specified magnitude and hypocenter depth occurring in a specified area, or a tropical cyclone whose eye with a specified maximum central pressure crosses within a specified "box" drawn around the territory or populated areas to be protected. The advantage of such a trigger is that the event parameters are quick-

ly and easily available, with no need to perform any post-event modeling or having recording stations on the ground. The rate of occurrence of trigger events in each specified zone and resulting loss probabilities can then be computed and aggregated to estimate the risk of the overall structure.

This trigger was successfully used in the analysis performed for the CAT-Mex bond in 2009 for the Government of Mexico. Note that although the CAT-Mex transaction triggered a full payout upon meeting its trigger, this type of binary payout is by no means mandatory for this trigger type.

Second Generation Parametric Trigger

Second generation or "index" parametric triggers are most common in areas of the world like Europe and Japan where a dense network of seismic or wind stations is available, as this type of trigger requires the measurement of event parameters at hundreds or thousands of locations near concentrations of exposure. The event parameters recorded at each station are combined with station-specific weights meant to account for the relative accumulation of exposure by means of a formula such as described in Box A7.1 below.

Box A7.1. Second Generation Parametric Trigger Loss Formula

Loss
$$j = \alpha \times \beta \times \sum_{i=1}^{\# Prov} W_j \times (P_{i,j})^z$$

Where:

- Loss, is the estimated loss from event j, expressed in millions of US\$;
- lacksquare α is the payout factor, such as 16% for earthquakes and 23% for tropical cyclones;
- \blacksquare β is a constant determined through an optimization process, whose purpose is to minimize any discrepancy between the modeled loss estimate and the parametric formula (i.e., basis risk);
- $lackbox{\width}{W_i}$ is the weight associated with recording station *i*, based on the relative amount of exposure near that station;
- $(P_{j,i})^z$ is a polynomial to the power z. P is the intensity of the peril from event j as measured at recording station i. It typically represents spectral acceleration for earthquakes and wind speed for tropical cyclones, though it could also be adapted to measure precipitation and storm surge levels should the proper measuring stations be available.

The insurance product is structured to trigger based on exceeding a given index value which corresponds to the loss level for which the issuer wants protection. Beyond the need for a dense network of measuring stations, this structure is not appropriate to provide protection for events that would be expected to destroy or otherwise render ineffective the physical stations. Storm surge and tsunami height, both elements modeled for the South Pacific, would likely fall in that category.

Hybrid Parametric Trigger

Hybrid triggers present features of both second generation parametric structures and modeled loss triggers. This trigger can be identical to a traditional second generation parametric trigger; with the important difference being the intensity of the event collected near each concentration of exposure is predicted based on the event parameter values, instead of being based on field measurements from physical recording stations.

This trigger is most useful where the reporting network is not dense enough (or cannot report its observations fast enough) to provide sufficient parameters for a traditional second generation structure. To simulate local event intensity such as ground motion or wind speed, event parameters such as an earthquake's epicenter location, hypocenter depth, and magnitude; or, a tropic storm's landfall location, central pressure, and radius of maximum wind, are used as inputs to recreate a simulated ground motion or wind speed at each point of interest. The weights associated with these points are combined with the simulated event parameter in an index formula similar to that described in Box A7.1. Hybrids can also be calibrated to accommodate other metrics of damage such as the number of people affected by an earthquake, a measure similar to the USGS PAGER system.

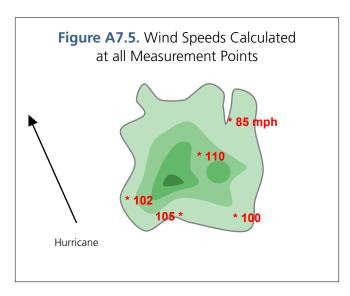
The concept of collecting relatively simple predicted event intensity values to simulate the local impact of wind and ground shaking is very close to that of modeled loss triggers. The difference being that hybrid triggers do not require the use of full-blown modeling software to estimate the losses and subsequent payment from an event. Instead, the event parameter values are input into a spreadsheet that would automatically apply simplified formulas to determine local intensity. Such a spreadsheet could be made widely available to risk managers, who could use it to generate a quick preliminary estimate of potential payouts from an event by entering in the spreadsheet the widely-available event parameter values.

Determination of Contract Payout after a Hazard Event

Calculation of Hazard Index

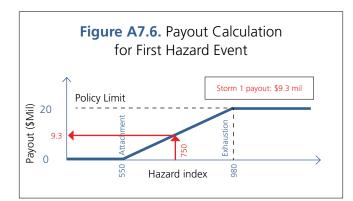
To determine contract payout after a hazard event, a hazard index is calculated for the event. Since equipment to measure wind speed does not exist at each calculation location, standard, predetermined models are used to calculate these intensities, using storm information from the official reporting agency.

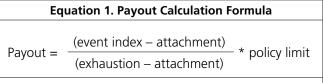
Using the calculated hazard values for the measurement locations and importance factors that were defined in the development of the hazard index function, the index value is calculated according to the hazard index formula specified in each country's contract (see Figure A7.5).



Calculation of Payout Amount

Once the hazard index has been calculated for a particular hazard event that affected a participating territory, the index value is compared to the attachment and exhaustion points for the covered territory. If the hazard index calculated for the event in the territory is below the attachment point, no payment is made to for the event. If the hazard index for the event exceeds the attachment, the payout amount can be determined directly based on the attachment and exhaustion points and the policy limit, as shown in the theoretic Equation 1 below.





The resulting payout amount cannot be less than zero or greater than the policy limit.

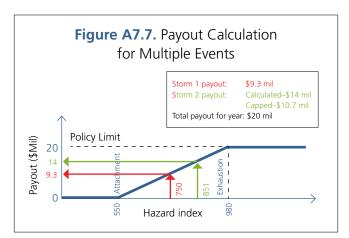
In the example shown in Figure A7.6, the hazard index for a specific event was 750. Since this index value is above the attachment value of 550, this event triggers a payment on the parametric contract. The payout for this territory for this event would be approximately US\$9.3 million, as demonstrated in Equation 2.

Equation 2. Payout Calculation				
Payout =	(750 – 550)	* LIC#20 maillion		
	(980 – 550)	* US\$20 million		
=	200	* LIC\$20 million		
	430	* US\$20 million		
=	US\$9.3 million			

Treatment of Multiple Events

The policy limit is an *annual* loss limit—it is the maximum total payment from the Facility over the course of the contract year, whether from one or multiple events.

In the example shown in Figure A.7.7, a payment of US\$9.3 million is made for the first storm to trigger the contract. A second storm occurs, with a hazard index of 851, which corresponds to a payout of US\$14 million. Since the combined total of the two payments (US\$23.3 million) exceeds the policy limit, the second payment is capped at US\$10.7 million, so that the total payment for the year is equal to the policy limit of US\$20 million.



Parametric instruments have significant advantages over indemnity coverage, particularly in regards to speed of payment and low costs. These benefits come at a cost, most prevalent of which is the risk of not receiving a payment for a hazard event, or receiving a payment that does not sufficient cover the losses incurred. A summary of the pros and cons of parametric instruments can be found in Box A7.2.

Box A7.2. Benefits and Challenges of Parametric Insurance

Benefits to Parametric Insurance

No moral hazard. Moral hazard arises when insured parties can alter their behavior to increase the potential likelihood or magnitude of a loss. Parametric insurance policies are exempt from moral hazard because the indexes used in the calculation of the indemnity payouts (for example, wind speed, ground motion) are independent on the individual actions of the governments.

No adverse selection. Adverse selection occurs when the potential insured has better information than the insurer about the potential likelihood or magnitude of a loss, thus using that information to self-select whether or not to purchase insurance. This informational asymmetry problem is eliminated, as sophisticated country-specific catastrophic risk models are developed to assess the frequency and severity of hurricanes and earthquakes.

Lower operating costs. Unlike traditional insurance, parametric insurance does not require costly monitoring processes (since there is no moral hazard or adverse selection) or loss adjustment processes. Parametric insurance products depend exclusively on the realized value of the underlying index as measured by independent agencies (such as the U.S. National Hurricane Center or the U.S. Geological Survey, National Earthquake Information Center).

Transparency. Parametric insurance contracts are based on independently reported indexes and transparent indemnity formulas. As such, they give little opportunity for litigation between the parties. With payouts calculated based on a predefined formula included in the contract, and input data provided by an independent agency, the parties to a contract can calculate the potential impact of a disaster event immediately after it occurs and start processing a claim.

No cross-subsidization. The detailed risk model permits the individual assessment of the risk exposure of each participating territory in the pool. The insurance premium will thus be calculated individually based on the estimated risk faced by each territory. This process will ensure that opportunities for cross-subsidization are kept to a minimum and remain negligible when compared to the benefits provided by the pooled portfolio.

Challenges to Parametric Insurance

Basis risk. Basis risk emerges when the insurance payout does not exactly match the actual loss. By definition, the index used in a parametric contract is a proxy for the real loss, and thus one cannot exclude that the parametric insurance indemnity may slightly underestimate (or overestimate) the actual loss. Careful design of the terms and conditions of the parametric insurance policy is critical to minimize this basis risk. Recent catastrophe risk modeling techniques allow for the design of composite indexes that better mimic potential losses. At the same time, it is important to remember that the objective of a parametric instrument is not to cover the full losses in a covered territory, but to guarantee a minimum amount of liquidity in case of a major adverse natural event.

Model bias. Model bias is the possibility that the catastrophe models consistently underestimate or overestimate the type and probability of losses resulting from certain catastrophic events. In other words, it is the basis risk between reality and its (necessarily incomplete) representation through a mathematical model. Model bias can be reduced through a thorough understanding of the catastrophe environment of a region including the type, distribution, quantity and vulnerability of its building stock to disaster. The incorporation of this information into a model calibrated based on expertise and historical loss experience should limit model bias. The more information that is available about local catastrophe activity, local building stock and local loss experience, the lower the model bias is likely to be.

Technical limitations of insurable hazards. Because parametric instruments rely on a calculated index, their use is limited to hazards that can be modeled with a sufficiently high level of confidence. Hurricane and earthquake models have been developed and tested for more than a decade and are under constant improvement (particularly following Hurricane Katrina in the United States in 2005). However, catastrophe risk assessment models for hazards like volcanic eruptions or tsunamis are still under development.

Market limitations of insurable hazards. The existence of a catastrophe risk model developed by an independent agency is a necessary but not sufficient condition to make

Box A7.2. Benefits and Challenges of Parametric Insurance (continuation)

Benefits to Parametric Insurance

Immediate disbursement. Because no loss assessment is required, parametric contracts allow for the settlement of claims shortly after an event. It is expected that claims are settled within four weeks following a disaster, as weather/earthquake information is available on a daily basis. This rapid claim settlement is essential if the affected states are to get access to liquidity to cover emergency and early recovery expenditures.

Reinsurance and securitization. Parametric insurance is a new type of financial product where the underlying asset is a physical index (for example, wind speed, ground motion). Financial markets are interested in these types of products, which are uncorrelated with their asset portfolio and thus allow for further diversification. While they are sometimes reluctant to invest in insurance and reinsurance companies, because they do not fully understand the risks faced by these companies, parametric instruments are generally event specific, making them more transparent and thus more attractive to investors. This facilitates the access of the capital markets through securitization (for example, index-linked securities, including catastrophe bonds).

Challenges to Parametric Insurance

this risk insurable. Financial investors generally charge an uncertainty load in the premium to accept risks that are new in the market. This uncertainty load can make the premium so high, compared to the expected loss, that the risk becomes uninsurable. This is currently the case for tsunamis and volcanic eruptions.

Education. Parametric insurance is a combination of insurance concepts and financial concepts. Education of policymakers and government agencies will be essential to ensure that the instrument is understood and used appropriately by local authorities.

Annex 8. Mexican Natural Disaster Fund FONDEN

Mexico has a long history of, and broad exposure to, natural disasters. Located on the along the world's "fire belt", where 80 percent of the world's seismic and volcanic activity takes place, Mexico is a seismically active country. The country is also highly exposed to tropical storms and is located in one of the few regions of the world that can be affected simultaneously by two independent cyclone regions, the North Atlantic and the North Pacific.

To address its vulnerability to adverse natural events, Mexico has developed a comprehensive institutional approach to natural disasters. The catalyst to comprehensive disaster risk management was the Mexico City earthquake of 1985. The earthquake killed 6,000 people, injured 30,000 others and left a total of 150,000 victims. Total direct losses exceeded US\$4 billion.

Mexico established the National Civil Protection System (SINAPROC) in 1986 as the main mechanism for interagency coordination of disaster efforts. SINAPROC is responsible for mitigating societal loss and essential functions caused by disasters. Responsibility for SINAPROC lies with the Interior Ministry. Also within the Ministry of the Interior, the National Center for Disaster Prevention (CENAPRED) was established. CENAPRED is an institution that bridges the gap between academic researchers and government by channeling research applications developed by university researchers to the Ministry of the Interior.

The Fund for Natural Disasters (FONDEN)

Despite developing an institutional approach to disasters, all levels of government in Mexico were still regularly required to reallocate planed capital expenditures towards financing post-disaster reconstruction efforts. Budget reallocations created delays and scaling back of investment programs, while also slowing deployment of funds for recovery efforts. In response,

in 1994, legislation was passed to require federal, state and municipal assets to be privately insured. In 1996, the government created the Fund for Natural Disasters in the Ministry of Finance (FONDEN).

FONDEN is an instrument for the coordination of intergovernmental and inter-institutional entities to quickly provide funds in response to natural disasters. FONDEN's main purpose is to provide immediate financial support to federal agencies and local governments recovering from a disaster, and in particular for the: i) provision of relief supplies; and, ii) financing for reconstruction of public infrastructure and low income homes. FONDEN is also responsible for carrying out studies on risk management and contributing to the design of risk transfer instruments

Main Features of FONDEN

FONDEN was originally established as a budgetary tool to allocate funds on an annual basis to pay for expected expenditures for disaster losses. In 1999, FONDEN was modified through the establishment the FONDEN Trust Fund, a catastrophe reserve fund that accumulates the unspent disaster budget of each year.

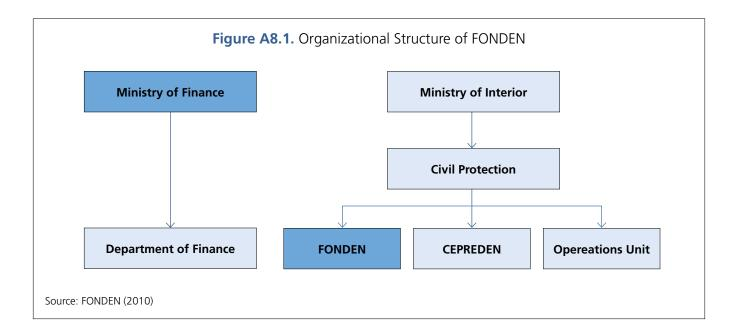
Financial support is directed towards public infrastructure and low-income households who, due to their poverty status, require government assistance. The adverse natural events covered by the FONDEN consist of geological perils including earthquake, volcanic eruption, tsunami, landslide and hydrological perils including drought, hurricane, excess rainfall, hail storm, flood, tornado, wildfire.

The FONDEN is based on three complementary instruments, the Revolving Fund, the FONDEN Program and the FONDEN Trust Fund. The first provides monies for disaster relief efforts, the second supports reconstruction of infrastructure and the third manages Mexico's catastrophe risk financing strategy.

- Revolving Fund: This fund finances emergency supplies to be provided in the aftermath of a natural disaster, such as shelters, food, primary health care, etc. In the case of high probability of a disaster, or imminent danger, the local governments can declare a situation of emergency and obtain resources from FONDEN immediately. Doing so allows local governments to take measures to prepare for immediate relief needs.
- FONDEN Program: This program finances rehabilitation and reconstruction projects for public infrastructure (owned by municipalities, state governments and federal governments), and the restoration of natural areas and private dwellings of low-income households following a natural disaster.
- FONDEN Trust: This Trust Fund manages the assets of the FONDEN, including its risk transfer strategy (reinsurance and/or alternative risk transfer instruments). The Federal FONDEN Trust manages the financial resources provided by the Federal Government, including the annual budget allocation. The State FONDEN Trusts, set up for each of the 32 states, manage the financial resources received from the Federal FONDEN Trust after a natural disaster.

FONDEN Institutional Structure

- Located within the Civil Protection unit of the Ministry of the Interior, FONDEN is a trust managed by one of Mexico's main development banks (Banobras). The structure of FONDEN includes a counterparty in each of the 32 Mexican states, including Mexico City, in order to facilitate the assignment and management of federal transfers. The main advantage of this structure is the ability to provide resources to state governments immediately, on average five days after the disaster.
- The FONDEN Trust receives an annual allocation from the Ministry of Finance to develop and manage its risk financing strategy. The risk is layered, with some tranches retained and others transferred through various instruments. To transfer risk to the reinsurance markets for parametric coverage or the capital markets for Cat bonds, the FONDEN Trust places excess risk first with the public insurer AGROASEMEX. This entity passes on the risk to the markets.



FONDEN Program

The purpose of this program is to provide financing to state and local governments that are overwhelmed by the occurrence of a disaster. The assessment of losses to be co-financed by the FONDEN is based on a specific procedure involving the local and federal authorities. This procedure includes six main steps and should not exceed 23 days after occurrence of the disaster:

- In the aftermath of a disaster, a specialized federal or state agency (e.g., meteorological department, geosciences department) certifies the occurrence of a natural disaster and informs the State Government;
- 2. Within 4 days after the occurrence of a disaster, the State Government sets up a technical committee to identify and assess the damage caused by the natural disaster;
- 3. Within 10 days, the technical committee provides the State Government with a technical and financial evaluation of the natural disaster;
- 4. Within 15 days, the State Government informs the Federal Government. The Ministry of Interior issues a declaration of state of natural disaster. Meanwhile, the Ministry of Finance authorizes the FONDEN to release early partial contribution to the State:
- 5. Within the following 2 days, the Ministry of Interior should: i) ensure that the requested assistance is related to the natural disaster; ii) verify that the damaged infrastructure has not benefited from the FONDEN in the past; if this is the case, the proof of insurance of the damage infrastructure is requested; and iii) formally approve the co-financing of the reconstruction of the damaged assets.
- 6. The claims are authorized to be financed by the FONDEN. In case of federal assets, the Federal FONDEN Trust pays directly the contractor. In case of state of municipal assets, the Federal FONDEN Trust transfers the funds to the State

FONDEN Trust once the State Government has transferred its contribution.

FONDEN Trust

The Federal Government aims to promote the private insurance of specific public assets owned by Federal agencies and State Governments, thus reducing its financing dependence on the FONDEN in case of a natural disaster. The Federal Government has empowered the FONDEN to develop a catastrophe risk financing strategy, relying on private risk transfer instruments such as reinsurance and catastrophe bonds. This helps the FONDEN to increase its financial independence and overcome some political economy issues.

The financial structure of the FONDEN is depicted in Figure A8.2. The public bank Banogras acts as the account manager of the FONDEN Trust. The public reinsurer Agroasemex intermediates any financial transactions with the international reinsurance and capital markets.

The FONDEN Disaster Risk Financing Strategy for 2011

The disaster risk financing strategy of the FONDEN relies on a combination of risk retention and risk transfer. To execute this strategy, the FONDEN receives an annual budget allocation from the Federal budget, which is sometimes complemented by an exceptional budget allocation in the case of a major disaster. In order to purchase insurance coverage the Federal law was modified to allow the FONDEN to transfer risk to the reinsurance and capital markets, with the insurance premium being defined as a service in the government budget law. The transferring of risk to the reinsurance and capital markets are intermediated by the public reinsurance company Agroasemex. Below, Figure A8.3 describes the FONDEN's disaster risk financing strategy for 2011.

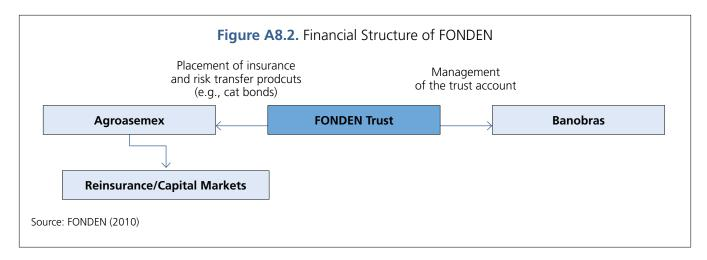


Figure A8.3. FONDEN Disaster Risk Financing Strategy of the Federal Government in 2011



Note: The Mexico MultiCat bond covers only earthquakes in three zones and hurricanes in three zones.

To implement the risk financing strategy, the Federal budget includes a budget line of 0.4 percent of the government expenditures for the financing of public assets and the FONDEN, which corresponds to MXN1 0 billion in 2011. In case this annual budget allocation is insufficient, the FONDEN has the ability to receive an exceptional budget allocation from the Federal government reserve funds (such as the oil fund).

For the first time, in 2011, the FONDEN is placing an indemnity-based excess-of-loss (XL) reinsurance treaty on the international reinsurance market. Reinsurance payouts are based on the losses reported by the FONDEN that are borne by the Federal government (that is 100 percent of the damage to Federal assets and 50 percent of the damage to state/municipal assets and low-income housing). The losses reported to FONDEN include replacement costs (on average 75 percent of the total losses) and improvement costs (on average 25 percent of the total losses). Only replacement losses are covered under the reinsurance treaty. As of March 2011, the Federal Government is expecting to place a XL reinsurance treaty of MXN 6 billion in excess of MXN 12.5 billion.

The FONDEN has also secured the protection of a catastrophe bond. In 2006, FONDEN issued a US\$160 million catastrophe bond (CatMex) to transfer Mexico's earthquake risk to the international capital markets. It was the first parametric cat bond issued by a sovereign entity. After the CatMex matured in 2009, Mexico decided to further diversify its coverage by pooling multiple risks in multiple regions. In October 2009, it issued a multi-peril cat bond using the World Bank's newly established MultiCat Program. The Federal government issued a four-tranche cat bond (totaling US\$290 million) with a three-year maturity, called MultiCat Mexico. It provides (binary) parametric insurance to FONDEN against earthquake risk in three regions around Mexico City and hurricanes on the Atlantic and Pacific coasts. The cat bond will repay the principal to investors unless an earthquake or hurricane triggers a transfer of the funds to the Mexican government.

Annex 9. Catastrophe Bonds in Mexico

The FONDEN uses various instruments to support local states and entities in responding to natural disasters, including reserve funds and risk transfer solutions. In 2006, FONDEN issued a US\$160 million catastrophe bond (CatMex) to transfer Mexico's earthquake risk to the international capital markets. It was the first parametric cat bond issued by a sovereign.

After the CatMex matured in 2009, Mexico decided to further diversify its coverage by pooling multiple risks in multiple regions. In October 2009, it issued a multi-peril cat bond using the World Bank's newly established MultiCat Program, which helps sovereign and sub-sovereign entities pool multiple perils in multiple regions and reduce insurance costs.

Objective

The purpose of a MultiCat Program is to transfer disaster-related risks, covering multiple hazards, to the capital markets in order to reduce pressure on public budgets. Doing so ensures that adequate funds are in place for relief activities.

Outcome

- The bond was oversubscribed, with broad distribution among investors. With this bond, Mexico transferred a pool of disaster risk to the market for the first time; secured multi-year protection for the covered risks at a fixed price; and reduced potential pressure on public budgets. Mexico effectively locked in funding for disaster relief prior to the event happening, rather than relying only on public budgets after the event.
- The demonstration effect of this transaction for other emerging market countries is significant. It has paved the way for other highly exposed countries to manage fiscal volatility and stabilize government budgets by transferring extreme

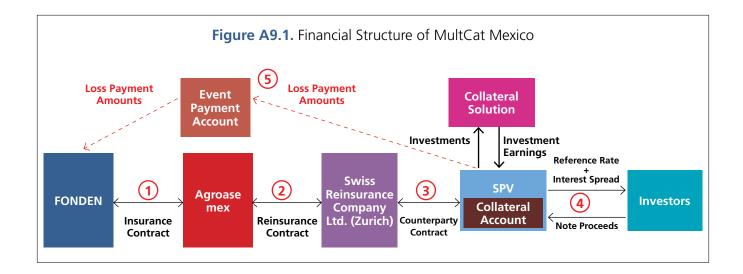
natural disaster risks to capital markets, while obviating the need to build up excessive budget reserves.

Operating structure

Mexico issued a four-tranche cat bond (totaling US\$290 million) with a three-year maturity under the MultiCat Program. The issuer is a Special Purpose Vehicle (SPV) that indirectly provides parametric insurance to the FONDEN against earthquake risk in three regions around Mexico City and hurricanes on the Atlantic and Pacific coasts. The cat bond will repay the principal to investors unless an earthquake or hurricane triggers a transfer of the funds to the Mexican government.

The SPV structure is displayed in Figure A9.1 and the institutional arrangements are described below:

- 1. The FONDEN enters into an insurance contract with local insurance company Agroasemex.
- 2. Agroasemex enters into a reinsurance contract with Swiss Re to transfer all of the catastrophe risk.
- 3. Swiss Re enters into a derivative counterparty contract with a Cayman Islands-based special purpose vehicle (MultiCat Mexico 2009 Ltd.) to transfer the catastrophe risk.
- 4. The SPV issues floating rate notes (Cat Bonds) to capital markets investors to hedge its obligations to Swiss Re under the counterparty contract. The proceeds received from investors are invested in US Treasury money market funds and deposited in a collateral account.
- 5. A separate event payment account is established with a third party bank to allow the FONDEN to receive parametric loss payments directly from the SPV, subject to the insurance contract.



Lessons Learned

- 1. Countries need to have a strong legal and institutional framework in place for disaster risk financing to facilitate the implementation of risk transfer mechanisms, which should be part of a disaster risk management framework.
- 2. There is potential to replicate this type of transaction for other middle-income countries. The Mexico bond was significantly oversubscribed, proving that investors continue to exhibit strong appetite for non-peak risks.
- 3. The availability of data and statistics about the probability and severity of a catastrophic event is critical. New countries and regions attempting to tap the catastrophe bond market will need a supporting cat risk model. Donor countries with a specific interest in working on the development of disaster risk management capacity in developing countries can play an important part by financing risk modeling and transaction costs.
- 4. The World Bank's role as arranger significantly increased investor comfort. Future transactions will benefit from the standardized fees and design structure offered by the MultiCat Program.

Table A9.1. Summary of Terms: Mexico MultiCat 2009

	Class A	Class B	Class C	Class D
Peril	Earthquake	Pacific Hurricane	Pacific Hurricane	Atlantic Hurricane
Notional (US\$ million)	140	50	50	50
S&P rating	В	В	В	BB-
Maturity	October 2012	October 2012	October 2012	October 2012
Interest Spread (over US Treasury Money Market Fund)	11.50%	10.25%	10.25% 10.25%	
Expected loss	4.65%	4.07%	4.22%	2.39%
Multiple	2.47	2.52	2.43	4.29

Source: FONDEN.

Annex 10. Caribbean Catastrophe Risk Insurance Facility

On average, one to three Caribbean countries are affected by a hurricane or an earthquake each year, although during severe hurricane seasons this number can climb much higher. In 2004, the region suffered a disastrous hurricane season, with 15 named storms. Hurricane Ivan, the strongest storm of the season, wrought devastation on the Cayman Islands, Grenada, and Jamaica. In Grenada, 89 percent of the country's housing stock and more than 80 percent of its public and commercial building structures sustained damage. The damage was estimated at over US\$800 million, or approximately 200 percent of Grenada's GDP. The Heads of Government of the CARICOM were compelled by their experiences during this catastrophic season to ask for World Bank assistance in improving access to catastrophe risk insurance.

Objectives

The main objective of the CCRIF is to provide its members with access to affordable and effective coverage against natural disasters. For a number of reasons, small island states have difficulty absorbing the financial impacts of disasters, including: i) limited budgetary capacity prevents them from establishing sufficient financial reserves; ii) cross-regional subsidization of recovery efforts is generally impossible due to their limited size and economic diversification; iii) high debt levels limit their access to credit after disasters; and, iv) limited access to catastrophe insurance due to the high transaction costs resulting from the relatively small level of business brought into these markets.

CCRIF enables countries to pool their individual risks into a single, better diversified, joint reserve mechanism. Through risk pooling, CCRIF provides coverage to countries at a significantly lower cost than individual governments would incur if they had to maintain their own reserves or if they were to independently purchase insurance in the open market.

Structure and Description

The CCRIF functions as a mutual insurance company controlled by participating governments. It was initially capitalized by the participating countries, with support from donor partners. CCRIF helps Caribbean countries lower the cost of insurance by pooling risks. A portion of the pooled risks is retained through reserves, which reduces the cost of insurance premiums. The CCRIF transfers the risks it cannot retain by purchasing reinsurance and catastrophe swaps.

The coverage provided by the Facility is parametric in nature. Unlike traditional insurance settlements that require an assessment of individual losses on the ground, parametric insurance relies on a payout disbursement contingent on the intensity of an event (e.g., wind speed, ground acceleration). In the case of CCRIF, payouts are proportional to the estimated impact of an event on each country's budget. The estimated impact is derived from a probabilistic catastrophe risk model developed specifically for the Facility.

Insured countries pay an annual premium commensurate with their own specific risk exposure and receive compensation based on the level of coverage agreed upon in the insurance contract upon the occurrence of a triggering event.

Outcome

CCRIF is the first-ever multi-country risk pool. Sixteen Caribbean countries joined in 2007 and have renewed their policies each year since. Seven payouts have been made to date (see below for CCRIF members and payouts). The CCRIF has been well received by the reinsurance market, which has provided capacity at a low rate to the Facility. A US\$20 million cat swap between IBRD and CCRIF was the first derivative transaction to enable emerging coun-

tries to access the capital market to insure against natural disasters.

Lessons Learned

- 1. The CCRIF addresses one disaster risk financing need of small island states: access to immediate liquidity in the aftermath of a disaster. The CCRIF does not cover all losses that a country may incur, instead it covers estimated liquidity needs for the first three to six months after a major catastrophe. When designing a disaster risk financing strategy, it is important to understand that each country requires a tailored combination of disaster risk financing tools. There is neither a "one size fits all" strategy nor a "silver bullet" disaster risk financing tool.
- 2. A critical mass of country participation in CCRIF is required for the Facility to benefit from risk pooling and diversification. In order for Caribbean countries to benefit from diversification through risk pooling

- (e.g., joint reserves and improved reinsurance rates), enough countries must participate in the Facility. Furthermore, the CCRIF carries administrative costs that are shared by participants; a significant number of participants are required to maintain an affordable average administrative cost per country.
- 3. Dialogue on risk financing can enhance discussions with decision makers on more comprehensive disaster risk management. Risk modeling developed for risk financing products can provide useful information on the risk exposure of the analyzed economy. This information and related dialogue on financial protection can help sensitize decision makers to the need for more comprehensive strategies to deal with increasing losses from adverse natural events, including actions to try to avoid the creation of new risks (e.g., territorial planning, building standards) and to reduce existing risks (e.g., protective measures, strengthening of infrastructure).

CCRIF Member Countries				
Anguilla Grenada				
Antigua and Barbuda	Haiti			
Bahamas	Jamaica			
Barbados	St. Kitts and Nevis			
Belize	St. Lucia			
Bermuda	St. Vincent & the Grenadines			
Cayman Islands	Trinidad & Tobago			
Dominica	Turks & Caicos Islands			

Payouts to Date (USD in Millions)
8.5 to Barbados (2010)
3.2 to St. Lucia (2010)
1.1 to St. Vincent & the Grenadines (2010)
4.2 to Anguilla (2010)
7.8 to Haiti (2010)
6.3 to Turks & Caicos Islands (20108)
1 to Dominica (2007)
1 to St. Lucia (2007)

Annex 11. Turkish Catastrophe Insurance Pool

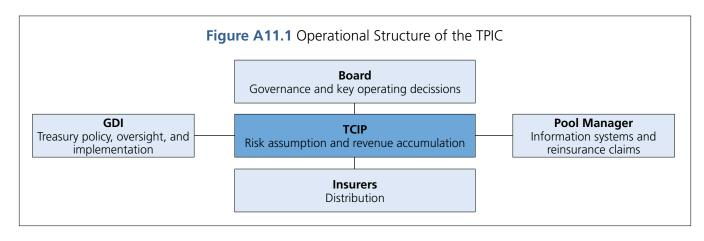
Bridging the contents of Europe and Asia, Turkey is highly exposed to severe earthquakes. Despite their common occurrence, Turkey's private insurance market was previously unable to provide adequate capacity for catastrophe property insurance against earthquake risk. Without adequate commercial protection of residential buildings, the Government faced a significant contingent financial exposure in post-disaster reconstruction of private property.

In the aftermath of the Marmara earthquake in 2000, the Government worked to limit its financial exposure to the residential housing market through the establishment of the Turkish Catastrophe Insurance Pool (TCIP). The pool enables the Government of Turkey to ensure that owners who pay property taxes on domestic dwellings can purchase affordable and cost effective coverage. In doing so, the government's contingent fiscal exposure to earthquakes is decreased by the transferring of risk to the international reinsurance markets, which reduces pressure to provide post disaster housing subsidies.

TCIP is a public sector insurance company which is managed on sound technical and commercial insurance principles. The Pool operates as a genuine public-private partnership with most, if not all, operational functions outsourced to the private sector. TCIP purchases commercial reinsurance and the Government of Turkey acts as a catastrophe reinsurer of last resort for claims arising out of an earthquake with a return period of greater than 300 years. The full capital risk requirements for TCIP are funded by commercial reinsurance (currently in excess of US\$1 billion) and its own surplus capital (about US\$0.5 billion).

The TCIP policy is a stand-alone property earthquake policy with a maximum sum insured per policy of US\$65,000, an average premium rate of US\$46 and a 2 percent of sum insured deductible. Premium rates are based on the construction type (2 types) and property location (differentiating between 5 earthquake risk zones) and vary from less that 0.05 percent for a concrete reinforced house in a low risk zone to 0.60 percent for a house located in the highest risk zone.

The TCIP sold more than 3 million policies at market-based premium rates (i.e., 23 percent penetration) in 2009, compared to 600,000 covered households when the pool was established. To achieve this level of penetration, the government invested heavily in insurance awareness campaigns and made earth-quake insurance compulsory for home-owners on registered land in urban centers. The legal framework for the program envisages compulsion enforcement mechanisms in urban settings, while coverage is voluntary for homeowners in rural areas.



Annex 12. Disaster Risk Management Roles in Indonesia

Table A12.1. Disaster Management Responsibilities & Duties of Central & Local Governments

Government	Responsibilities	Authorities	
Central Government	Ex AnteIntegrate disaster risk management within the national development program	 Create and ensure execution of a disaster risk management framework within national develop- ment planning 	
	Transfer sufficient funds to state budgets to execute risk mitigation activities	Set the rules for the declaration of natural disaster at the national and local level	
	 Ensure adequate 'on call' funds are available to BNPB and line ministries for emergency response efforts 	 Develop policies to enable cooperation in disaster risk management with other countries, agencies and international parties 	
	■ Develop and enforce land use planning framework	Implement policies that prevent the depletion of	
	Develop and enforce building code	natural resources, which increases vulnerability to disasters	
	<u>Ex Post</u>		
	Provide support to communities and refugees impacted by disasters		
	 Transfer sufficient funds, based on requests made by local governments, to the Provincial govern- ments, who transfer to local governments for recovery/reconstruction 		
Local	<u>Ex Ante</u>	Create and ensure execution of a disaster risk	
Government	Integrate disaster risk management within local development planning	management framework within local development planning	
	 Allocate funds for disaster risk management in local expenditure budget provisions 	Establish and execute policies to enable cooperation and coordination in disaster management	
	fulfillment of the rights of the community affected	and response with other provincial district and municipal governments	
	by disaster, to protect them from disaster impacts and reduce disaster risks by utilizing the funds allocated in the Regional Revenue and Expenditure	Implement policies that prevent the depletion of natural resources, which increases vulnerability to	
	Budget	disasters	
	<u>Ex Post</u>		
	Provide disaster response assistance to communities impacted by disaster		
	 Reallocate budget resources for emergency and recovery efforts – prior to the receipt of Central Government funds, should the needs exceed the resources available at the local level 		

Source: Law 24/ 2007.

Institution	Responsibilities	Duties
National Disaster Management Agency BNPB ²⁴	 Ex Ante Create and implement a disaster risk management framework within national development program Risk Identification Vulnerability mapping Potential disaster impact assessment Early warning systems Community outreach/awareness Coordinate disaster risk management activities Deliver research, education and training Develop an Early Warning System Encourage community participation Ex Post Support communities impacted by disasters through coordination of recovery efforts 	 Provide guidance and direction on disaster reduction efforts, including: disaster mitigation emergency response; rehabilitation; and, reconstruction Disseminate disaster risk management information to local communities Report status of disaster risk management efforts to the President on a monthly basis during normal times and at all times during emergencies Execute and account for disaster recovery and reconstruction donations and other international assistance Report on use of funds received from the national budget Develop guidelines for the establishment of regional disaster management agencies
Regional Disaster Management Agency BPBD	 Ex Ante Create and implement a disaster risk management framework within national development program Risk Identification Vulnerability mapping Potential disaster impact assessment Early warning systems Community outreach/awareness Coordinate disaster risk management activities Encourage community participation Ex Post Support communities impacted by disasters through coordination of recovery efforts 	 Provide guidance and direction on disaster relief efforts, including disaster prevention, emergency response, rehabilitation, and reconstruction in accordance with local government policies and National Disaster Management Agency Collect data and develop risk maps for disaster prone areas to inform local development Create and implement operational procedures for disaster management Report status of disaster risk management efforts to the Regional Head on a monthly basis during normal conditions and at all times during emergencies Manage collection and disbursement of money and goods to disaster affected populations Report on the use of budget revenues received from local expenditure budget

Source: Law 24/ 2007.

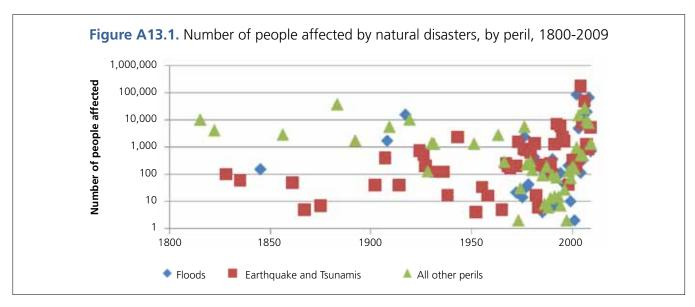
²⁵ The National Disaster Management Agency is a minister-level non-departmental Government Institution.

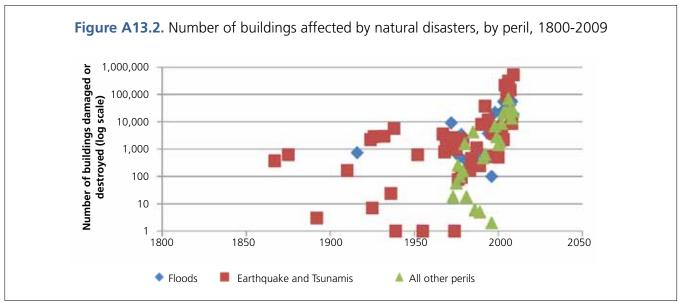
Table A12.3. Post-Disaster Risk Financing

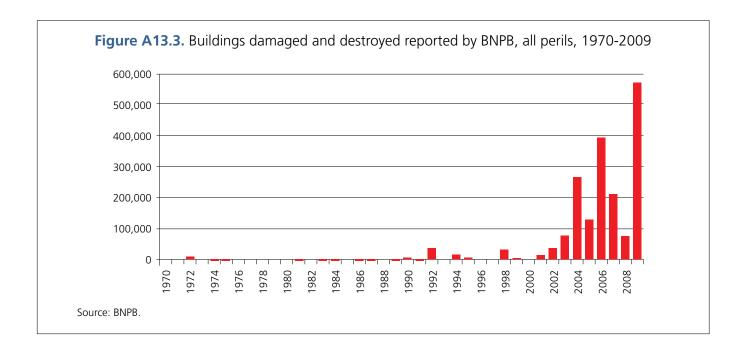
	Activities	Source of Financing
Emergency	 Search, rescue, and evacuation Provision of basic needs Food Water Clothing 	Authority Emergency disaster response is under the authority of local/regional governments. Central Government provides assistance for events declared 'national disasters' and takes full responsibility through the BNPB, which leads the emergency activities.
	HealthPsychosocial servicesProvision of emergency shelter	Funding "On Call" funds from Central Government's budget as well as line ministries and the BNPB, in the case of a national disaster. Within the line ministries, during emergency phase, only the Ministry for Social Affairs - which provides emergency goods and support – is active. Local and provincial governments provide emergency financing through their contingency budget line (they do not have "on call" facilities).
Recovery	 Environmental rehabilitation Emergency repairs to public infrastructure Housing rehabilitation assistance (not the full cost of rebuilding) 	Authority Recovery activities are under the authority of local/ regional governments. Central Government provides assistance if required and takes full responsibility for national disasters.
	 Psychological and social recovery Provision of health services Establishment of security and order Resumption of government services Emergency resumption of utility services (electricity, communication, water, sanitation, etc) Conflict resolution, in case of social disaster, ie inter-community conflict or terrorism. 	Funding If disaster damage is less than 20% of the municipal budget, recovery is financed at the local level. If damage exceeds 20% of municipal budget, assistance is provided by the provincial government. If additional funds are required, they are provided by the Central Government through the Disaster Fund. If further funds are required, they are provided through real-location of line ministry budgets. Local governments can also ask for assistance in the form of equipment to help rebuild infrastructure.
Reconstruction	 Reconstruction of infrastructure Reconstruction of education, health and community facilities Full restoration of public and community services 	Authority Reconstruction activities are under the authority of local/regional governments. Central Government provides assistance if required and takes full responsibility for national disasters.
	 Ensure proper disaster resistant design of reconstruction works 	Funding Funding for infrastructure is transferred from the Central Government to line ministry regional offices. It is usually budgeted in next fiscal years as capital expenditures.

Source: Summarized from Law no. 24/2007, and Government Regulation no. 21 and 22/2008.

Annex 13. BNPB Database on Natural Disasters





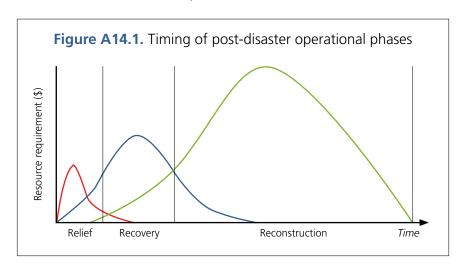


Annex 14. Post-Disaster Operational Phases

Emergency response/relief operations include emergency assistance provided to the affected population to ensure basic needs, such as the need for shelters, food and medical attention. This is the provision of emergency services and public assistance during or immediately after a disaster in order to save lives, reduce health impacts, ensure public safety and meet the basic subsistence needs of the people affected. This phase aims at stabilizing the society, with termination of further loss. Such costs can be difficult to estimate ex-ante, as they depend on the specific characteristics of the catastrophic event (location, intensity, time of the year (winter or summer), time of day (day or night), etc.), but are relatively small compared to the subsequent recovery and reconstruction operations. While relief costs are limited, they need to be financed in a matter of hours after a disaster event. The capacity of governments to mobilize resources for relief operation at short notice should be a key component of its risk financing strategy.

Recovery operations following the initial relief efforts are crucial to limit secondary losses and ensure that reconstruction can start as soon as possible. They are the restoration and improvement, where appropriate, of facilities, livelihoods and living conditions of disaster-affected communities, including efforts to reduce disaster risk factors. That is, the society's functions are restored, such as re-opening of schools, businesses, etc, even if only in temporary shelters. They include, among other things, the emergency restoration of lifeline infrastructure (e.g., water, electricity and key transportation lines), the removal of debris, the financing of basic safety nets, and the provision of basis inputs (e.g., seeds, fertilizers) to restart agricultural activities. It is also during this phase that engineering firms can be mobilized to start the design of infrastructure works that will take place during the reconstruction phase. Government may also have to subsidize the basic restoration of private dwellings, particularly for low-income families, before the reconstruction phase starts.

Reconstruction operations generally center on the rehabilitation or replacement of assets damaged by a disaster. They include repair and rebuilding of housing, industry, infrastructure and other physical and social structures that comprise that community or society. These include public building and infrastructure which are the direct responsibility of the state. National or local authorities generally have to face obligations that go beyond their own assets. In most cases, government will have to subsidize the reconstruction of private assets and, in particular, housing for low-income families who could not otherwise afford to rebuild their homes.



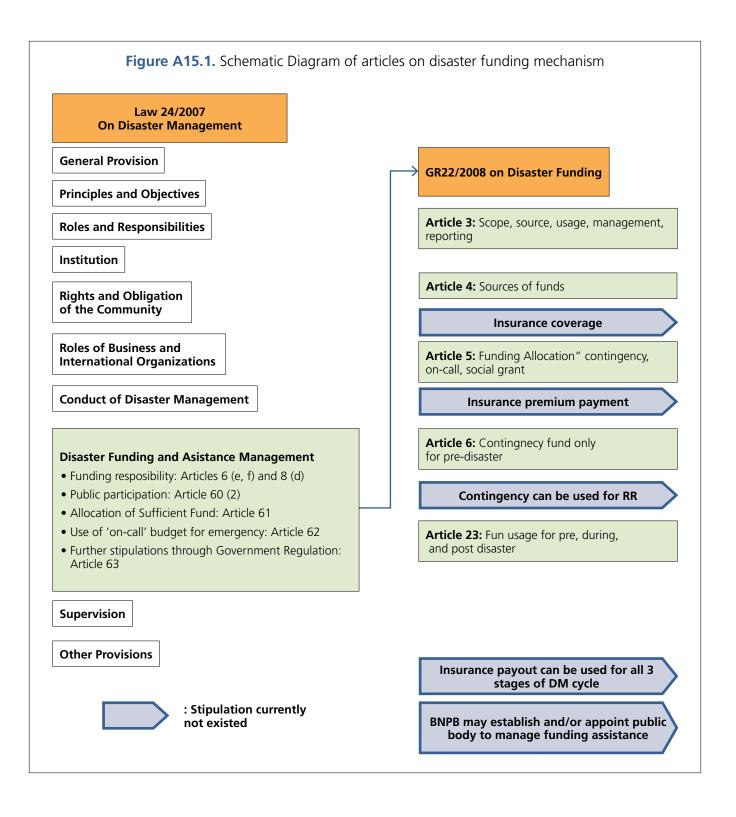
Annex 15. Disaster Risk Management Framework in Indonesia

Law 24/2007 provides a comprehensive framework for the implementation of disaster risk management activities in Indonesia, defining roles and responsibilities, institutional relationships, and funding guidelines. The Law provides clear definition of the government's responsibility to allocate sufficient funds and, in particular, the allocation of on-call funds for emergency response. Law 27/2007 only provides the principles of funding allocation for disaster management in Indonesia, which includes:

- a. The definitions of responsibility for national, provincial and local governments for the allocation of sufficient funding for disaster management and emergency response in national and local budgets (APBN and APBD), as stipulated in Articles 6 (e and f) and 8 (d);
- b. The importance of public participation in funding provisions, as stipulated in Article 60 (2);
- c. The requirement that national, provincial and local governments allocate sufficient funds to cover their respective areas of responsibility, as stipulated in Article 61;
- d. The directive that during emergency response, BNBP can use ready to use funds (also known as 'on-call') that are allocated in BNPB's annual budget, as stipulated in Article 62; and,
- e. The statement that further details on the management of disaster funding should be included in a government regulation, as stipulated in Article 63.

Government Regulation 22/2008 on Funding and Management of Disaster Assistance was enacted the following year to provide more detailed guidance on the Disaster Management Fund. The Disaster Risk Management Fund was allocated IDR 3.8 trillion in 2010 and IDR 4 trillion in 2011. This regulation defines the uses of the Disaster Management Fund, which comprises three financing vehicles, including: i) a contingency fund for disaster preparedness and mitigation activities; ii) a ready fund (known as 'on call' funds) to be used in emergency response; and iii) grant patterned social assistance funds to be used for livelihood recovery and reconstruction of critical public services. The majority of these resources are earmarked for the grant patterned social assistance fund, which provides monies to households impacted by disasters.

Figure A15.1 below shows the schematic diagram of articles in the Law 24/2007 and Government Regulation 22/2008 that govern existing disaster funding mechanisms. Law 24/2007 establishes overall guidelines on a comprehensive disaster risk management strategy while Government Regulation 22/2008 governs the Disaster Management Fund. The GR22/2008 leaves room for additions to the Disaster Management Fund that would enable the Government to enter contingent financing agreements and purchase disaster risk transfer mechanisms such as parametric insurance, CAT bonds and Alternative Risk Transfer Vehicles. Opportunities to incorporate a comprehensive disaster risk financing strategy are proposed in Figure A15.1.



Annex 16. Borrowing Capacity of Indonesia

The level of debt of Government of Indonesia has dramatically reduced over the last ten years. This low level debt gives GoI room to self-finance through debt not only the post-disaster reconstruction activities but also the short-term recovery activities (if debt issuance is fast). See Figure A16.1.

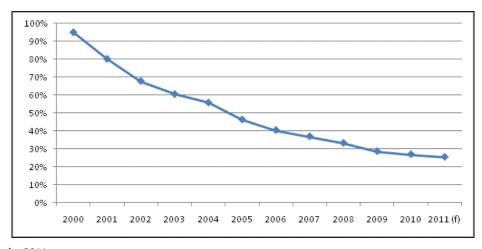


Figure A16.1. General gross debt of Gol, as percent of GDP

Note: 2011(f): forcast for 2011

Source: IMF (2011)

The major natural disasters that occurred in Indonesia did not seem to significantly affect the cost of borrowing nor the government's ability to access the capital markets. As of April 2011, the government bonds issued by Indonesia had a spread of around 200 basis points over US Treasury bonds. Note that the peak observed in 2008 was caused by the financial crisis. See Figure A16.2.





Global Facility for Disaster Reduction and Recovery

1818 H Street, NW Washington, DC 20433, USA

Telephone: 202-458-0268

E-mail: GFDRR@worldbank.org

Facsimile: 202-522-3227



Special thanks and appreciation are extended to the partners who support GFDRR's work to protect livelihood and improve lives: ACP Secretariat, Arab Academy for Science, Technology and Maritime Transport, Australia, Bangladesh, Belgium, Brazil, Canada, China, Colombia, Denmark, Egypt, European Commission, Finland, France, Germany, Haiti, India, Indonesia, International Federation of Red Cross and Red Crescent Societies, Ireland, Islamic Development Bank, Italy, Japan, Luxembourg, Malawi, Malaysia, Mexico, the Netherlands, New Zealand, Nigeria, Norway, Portugal, Saudi Arabia, Senegal, South Africa, South Korea, Spain, Sweden, Switzerland, Turkey, United Kingdom, United Nations Development Programme, United States, UN International Strategy for Disaster Reduction, Vietnam, the World Bank, and Yemen.